

# NEW YORK VOTER PARTICIPATION ASSESSMENT

Prepared for AARP New York



OCTOBER 17, 2022 Prepared by GOTHAM GOVERNMENT RELATIONS

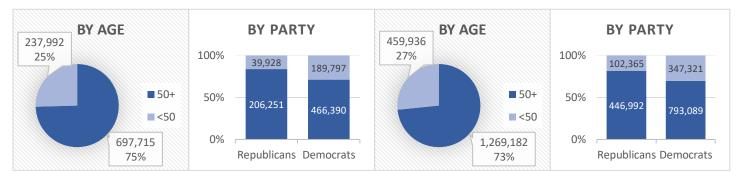
1399 Franklin Ave, Garden City, NY 11530

# New York State

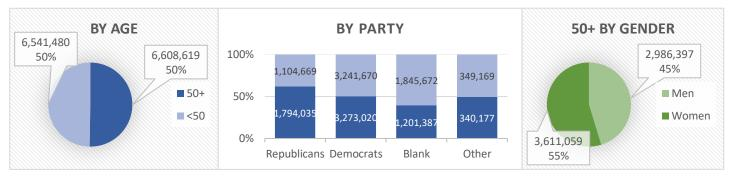
## State Summary

#### Voted in August 2022 Primary or Special

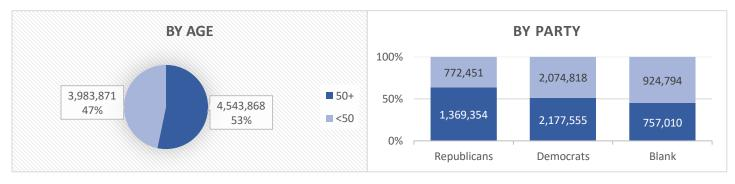
## Voted in a 2022 Election (Primary or Special)



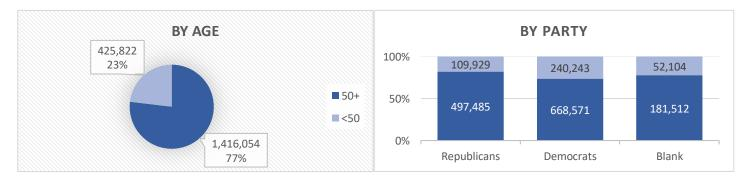
## State Registration



# Voted in the 2020 General Election



# Voted in <u>all</u> of the last 4 General Elections (2018, 2019, 2020, 2021)



#### **Key Observations**

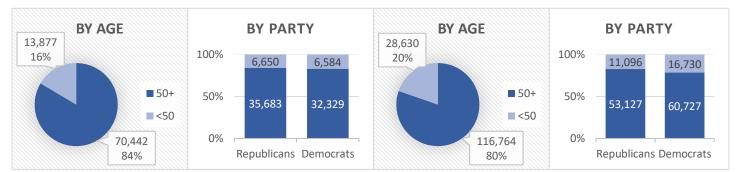
- New York state currently has 13,150,099 voters on its voter rolls, either as active or inactive. Of this number, there are over 1 million more women (7,073,485) than men (6,035,239). For those over 50 years old, 55% are female, while only 45% are male.
- While state registration numbers are split 50/50 between voters over 50 years of age and voters under 50, the 50+ tend to vote in far higher numbers than younger voters. In Presidential years, the voting patterns are similar to the registration ratio. In off year and primary elections, however, the 50+ tend to comprise over 75% of all voters.
- Registered Republicans are most likely to be 50+ (62%), while registered Democrats and smaller parties are evenly split between voters over and under 50. Independent voters (those who are "blank" or are not registered to a political party) are the youngest as a group and only 39% are 50 years or older. Interestingly, this general pattern holds true for registration numbers in every region and almost every county. The only significant exception is in New York City, where the majority of voters are under 50 years of age and with almost 2/3 of independent voters under 50 years old.
- In the August 2022 Primary, electing party candidates for US House of Representatives and the New York State Senate, as well as a Special Election in the 19<sup>th</sup> and 23<sup>rd</sup> Congressional Districts, 75% of the overall vote was comprised of New Yorkers 50+. This broke down further with 84% of Republican voters and 71% of Democrats being 50+. Not every district had a primary or special. When the scope is widened to those who voted in any primary or special election in 2022 (including state level primaries), the ratios are similar with the 50+ comprising 73% of all voters, 81% of Republicans and 70% of Democrats.
- The data also includes a look at voters who had voted in each of the last 4 general elections in 2021, 2020, 2019 and 2018, which encompasses at least one full term for most elected offices. These voters can be expected to be the most likely to vote in any upcoming election. In almost every region and county, the 50+ comprise over 75% and often well over 80% of these votes. Even in New York City, which trends younger, a full 2/3 of these "super voters" are 50+ years of age. Interestingly, whereas the majority of the much vaunted independent (non-partisan) voters in all regions are under 50, those in the 4 of 4 group are 78% 50+, similar to Republicans (82%) and Democrats (74%). Thus, the 50+ comprise the vast majority of those voters most likely to vote across all party and non-partisan election types.
- The data for this assessment was received from the New York State Board of Elections with information dated as of September 6, 2022. Registration numbers include active as well as inactive voters whose status has not been marked as purged from the state database. Election results may include voters who have been marked as purged subsequent to their participation in an election.

| X A 7    |      | •       |
|----------|------|---------|
| Western  | NIVL | logion  |
| vvestern |      | VESIOII |
|          |      |         |

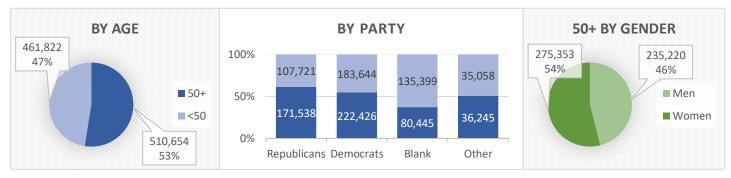
# **Regional Summary**

## Voted in August 2022 Primary or Special

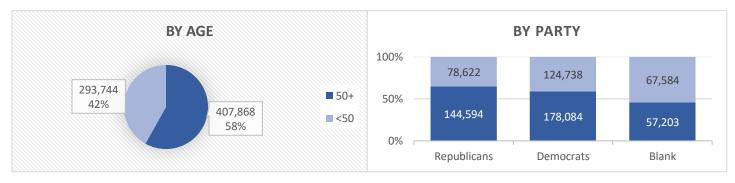
# Voted in a 2022 Election (Primary or Special)



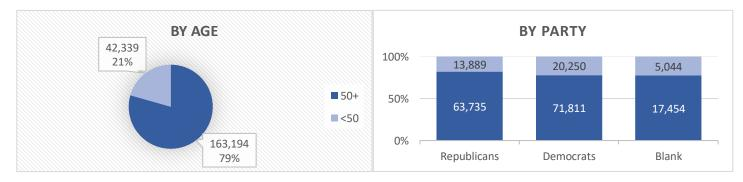
## **Regional Registration**



# Voted in the 2020 General Election



# Voted in all of the last 4 General Elections (2018, 2019, 2020, 2021)

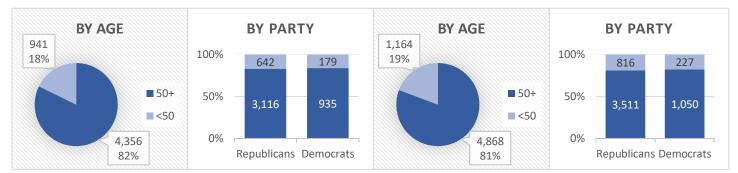


|         |      | •        |
|---------|------|----------|
| Wactorn | NIVL | 2 A GIAN |
| Western |      | VESIOL   |
|         |      |          |

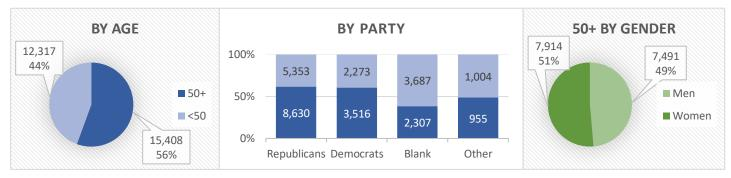
# 02 Allegany County

## Voted in August 2022 Primary or Special

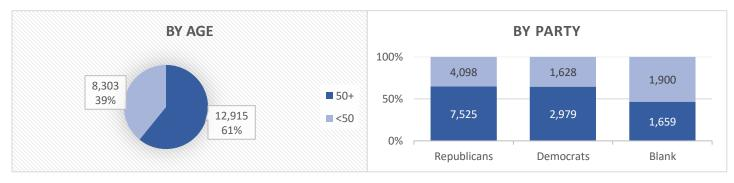
# Voted in a 2022 Election (Primary or Special)



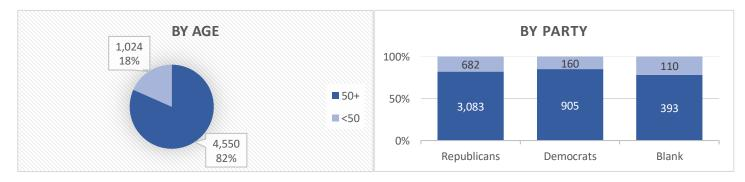
## **County Registration**



# Voted in the 2020 General Election



# Voted in all of the last 4 General Elections (2018, 2019, 2020, 2021)

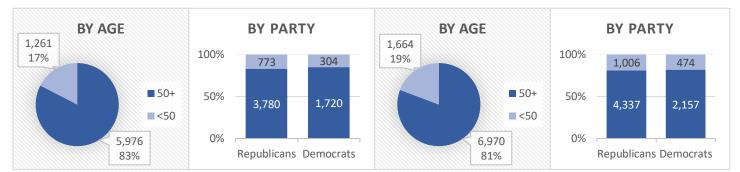


# Western NY Region

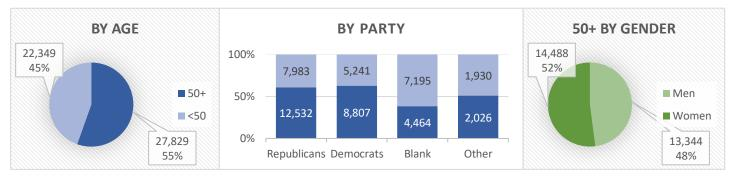
## 05 Cattaraugus County

#### Voted in August 2022 Primary or Special

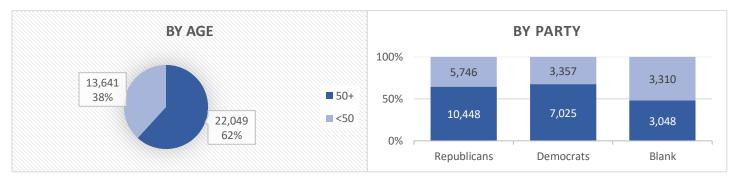
## Voted in a 2022 Election (Primary or Special)



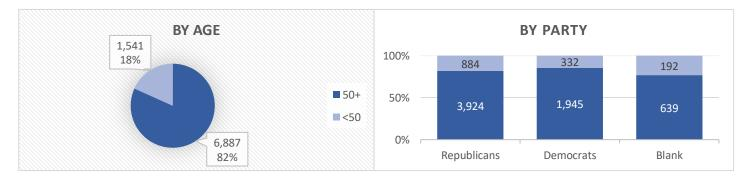
## **County Registration**



# Voted in the 2020 General Election



# Voted in <u>all</u> of the last 4 General Elections (2018, 2019, 2020, 2021)

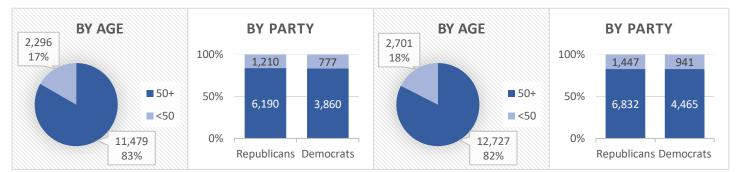


# Western NY Region

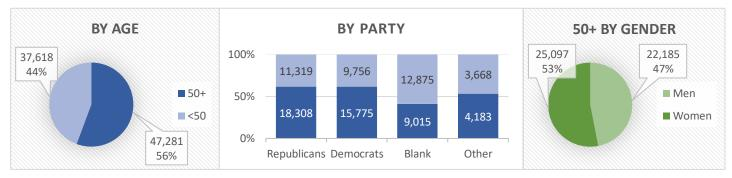
# 07 Chautauqua County

#### Voted in August 2022 Primary or Special

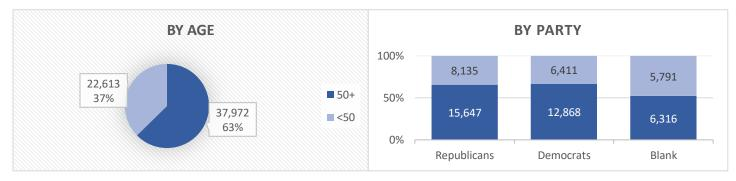
## Voted in a 2022 Election (Primary or Special)



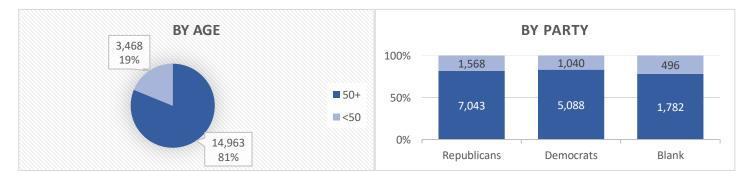
## **County Registration**



# Voted in the 2020 General Election

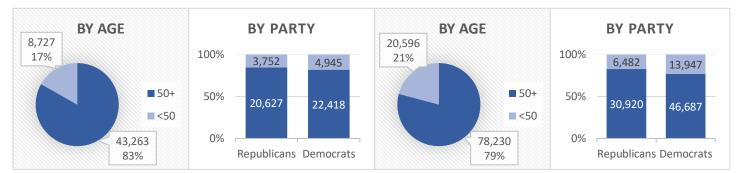


# Voted in <u>all</u> of the last 4 General Elections (2018, 2019, 2020, 2021)

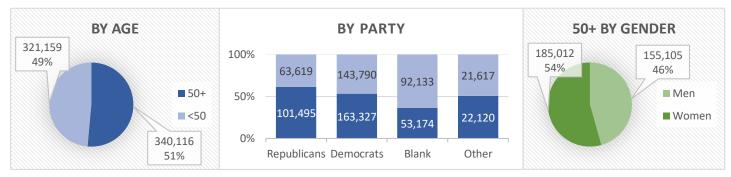


| Western NY Region | 15 Erie County |
|-------------------|----------------|
|-------------------|----------------|

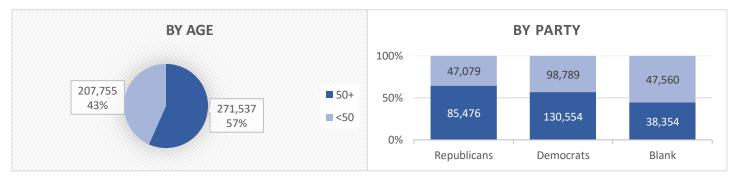
## Voted in a 2022 Election (Primary or Special)



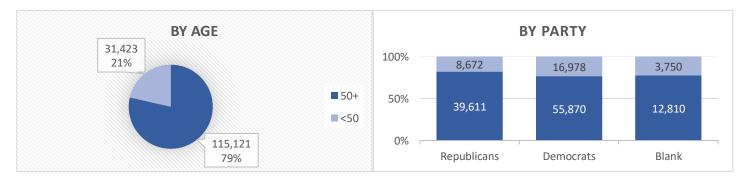
## **County Registration**



# Voted in the 2020 General Election



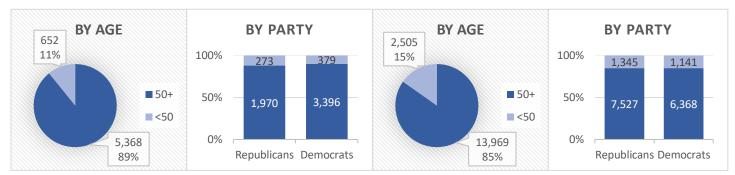
# Voted in <u>all</u> of the last 4 General Elections (2018, 2019, 2020, 2021)



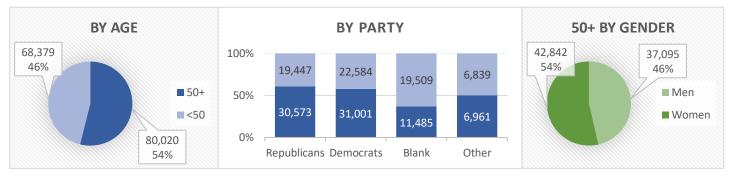
AARP New York Voter Participation Assessment, Page 7 | 75

| Western | NY Re | gion |
|---------|-------|------|
|         |       |      |

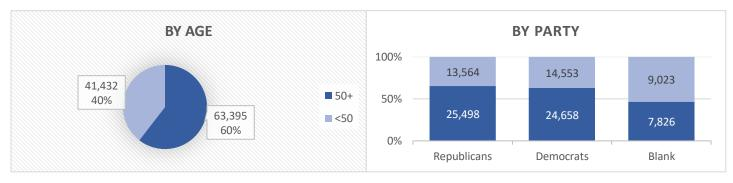
# Voted in a 2022 Election (Primary or Special)



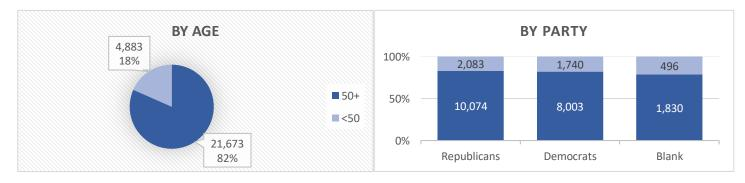
# **County Registration**



# Voted in the 2020 General Election

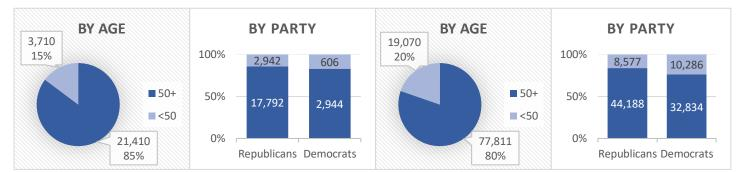


# Voted in all of the last 4 General Elections (2018, 2019, 2020, 2021)

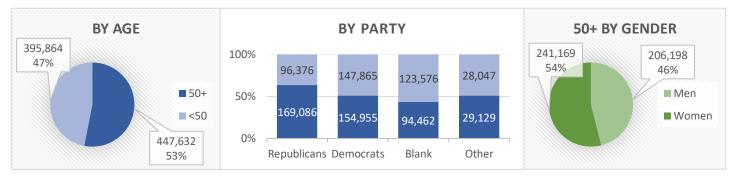


| Finger Lakes Region | Regional Summary |
|---------------------|------------------|
|                     | negional summary |

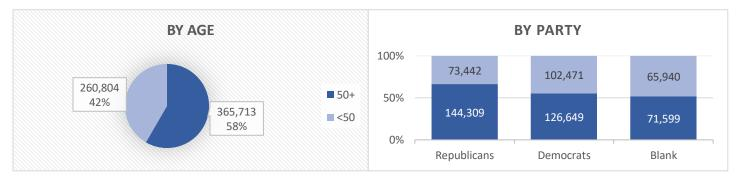
### Voted in a 2022 Election (Primary or Special)



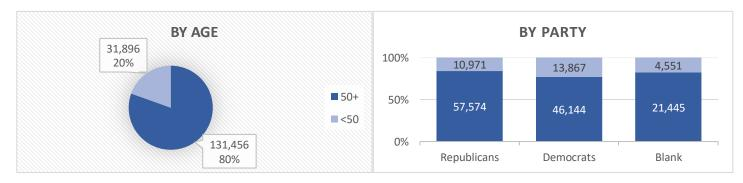
#### **County Registration**



# Voted in the 2020 General Election

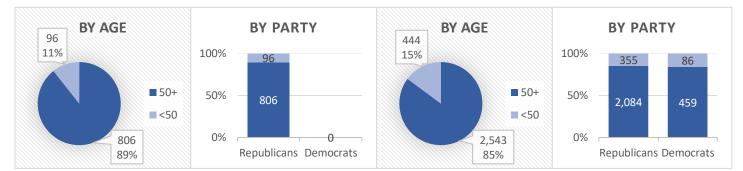


# Voted in <u>all</u> of the last 4 General Elections (2018, 2019, 2020, 2021)

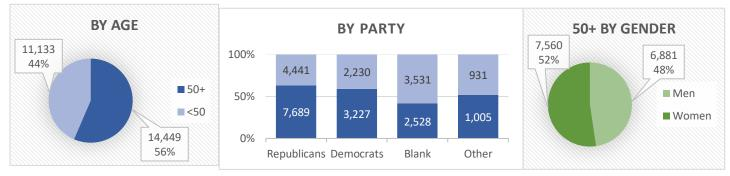


| Finger Lakes Region | 37 Orleans County |
|---------------------|-------------------|
|---------------------|-------------------|

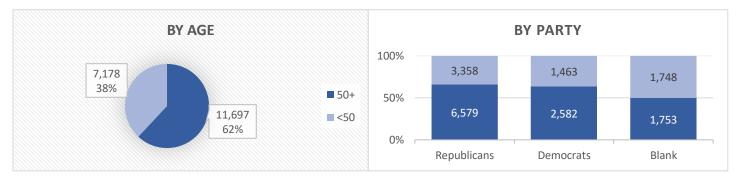
#### Voted in a 2022 Election (Primary or Special)



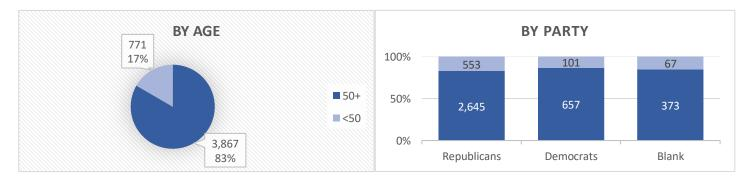
#### **County Registration**



# Voted in the 2020 General Election



# Voted in <u>all</u> of the last 4 General Elections (2018, 2019, 2020, 2021)



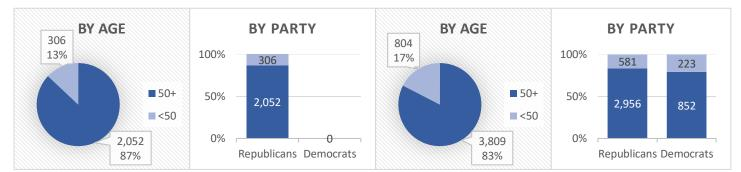
AARP New York Voter Participation Assessment, Page 10 | 75

| E 1 4 4 4   |       |      | <b>D</b> 1 |          |
|-------------|-------|------|------------|----------|
| Einc        | jor i | akes | ROOL       | n        |
|             |       | anco | INCEL      |          |
| · · · · · c |       |      |            | <u> </u> |

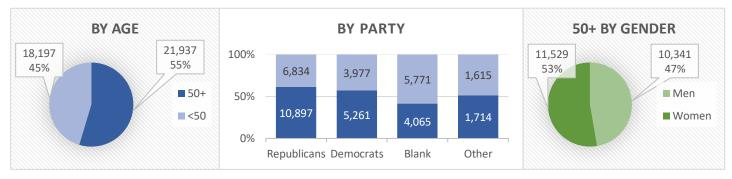
## **19** Genesee County

#### Voted in August 2022 Primary or Special

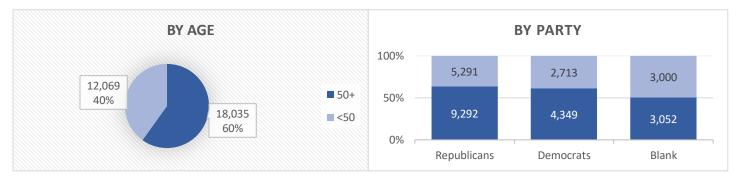
#### Voted in a 2022 Election (Primary or Special)



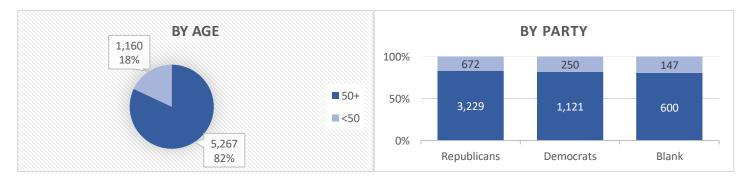
#### **County Registration**



# Voted in the 2020 General Election



# Voted in <u>all</u> of the last 4 General Elections (2018, 2019, 2020, 2021)



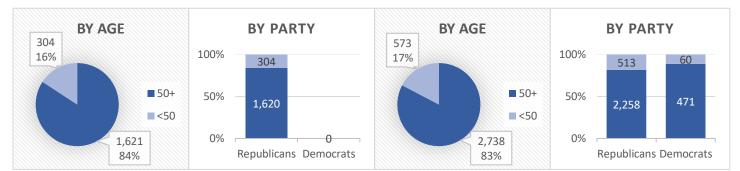
AARP New York Voter Participation Assessment, Page 11 | 75

| Fing | ger l | _ak | (es | Re | gi | on |  |
|------|-------|-----|-----|----|----|----|--|
| C    | ,     |     |     |    |    |    |  |

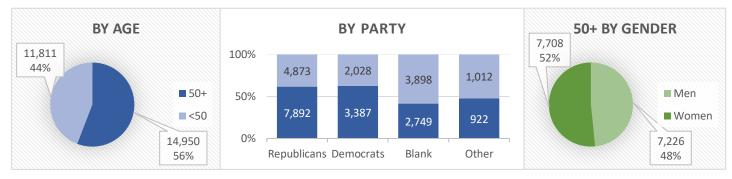
# 61 Wyoming County

#### Voted in August 2022 Primary or Special

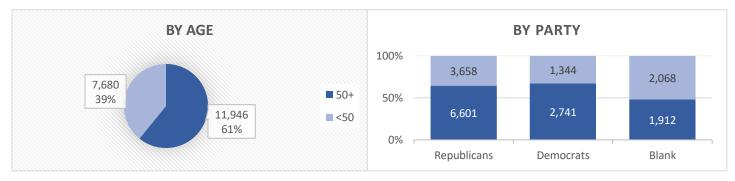
## Voted in a 2022 Election (Primary or Special)



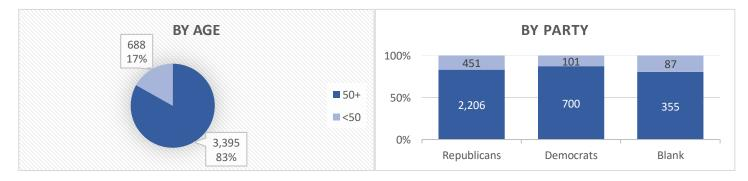
## **County Registration**



# Voted in the 2020 General Election



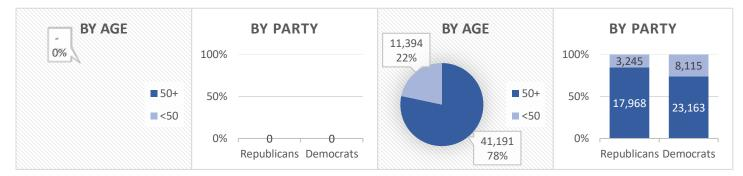
# Voted in <u>all</u> of the last 4 General Elections (2018, 2019, 2020, 2021)



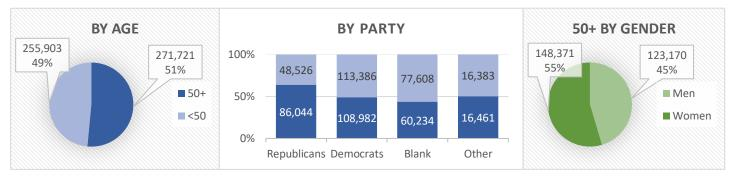
AARP New York Voter Participation Assessment, Page 12 | 75

| Finger Lakes Region | 28 Monroe County |
|---------------------|------------------|
|---------------------|------------------|

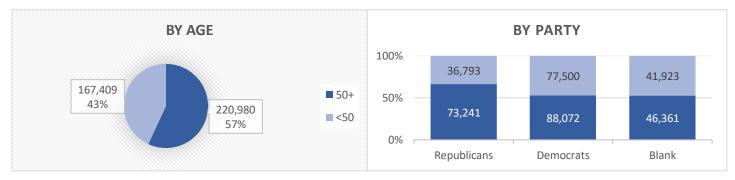
#### Voted in a 2022 Election (Primary or Special)



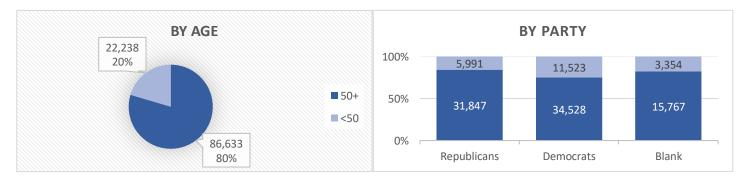
#### **County Registration**



# Voted in the 2020 General Election



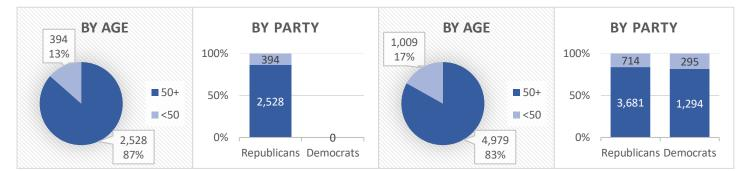
# Voted in <u>all</u> of the last 4 General Elections (2018, 2019, 2020, 2021)



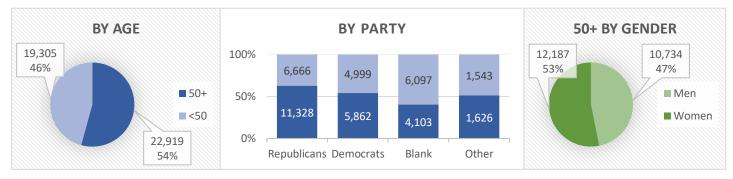
AARP New York Voter Participation Assessment, Page 13 | 75

| Finger Lakes Region | 26 Livingston County |
|---------------------|----------------------|
|                     |                      |

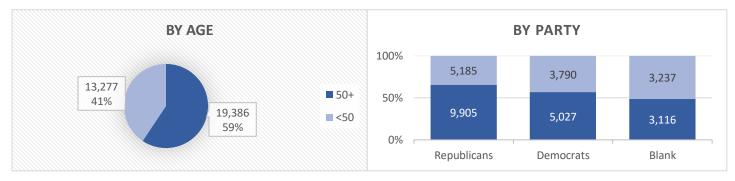
#### Voted in a 2022 Election (Primary or Special)



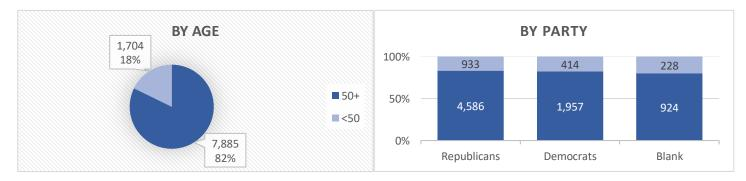
#### **County Registration**



# Voted in the 2020 General Election



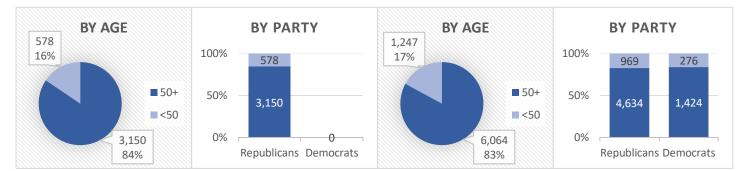
# Voted in <u>all</u> of the last 4 General Elections (2018, 2019, 2020, 2021)



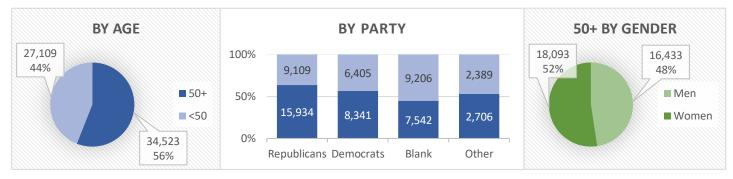
AARP New York Voter Participation Assessment, Page 14 | 75

| 59 Wayne County |
|-----------------|
|                 |
|                 |

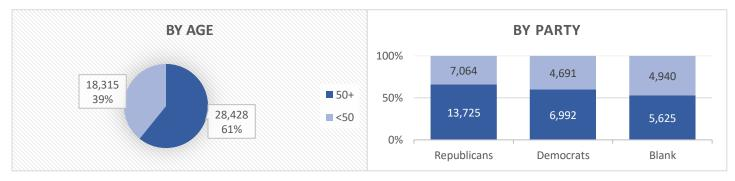
#### Voted in a 2022 Election (Primary or Special)



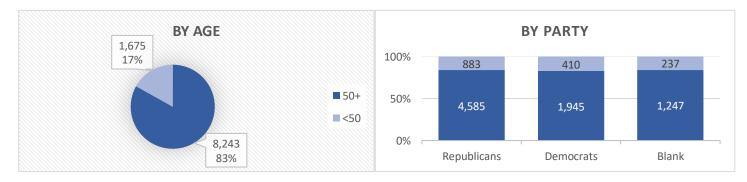
#### **County Registration**



## Voted in the 2020 General Election



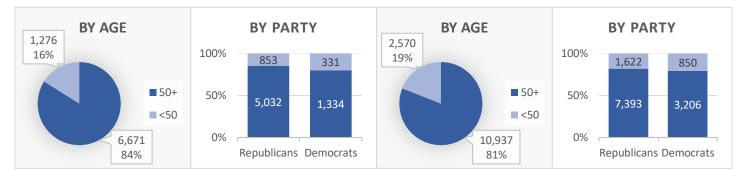
# Voted in <u>all</u> of the last 4 General Elections (2018, 2019, 2020, 2021)



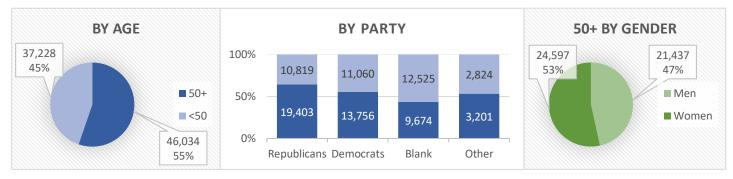
AARP New York Voter Participation Assessment, Page 15 | 75

| Finger Lakes Region | 35 Ontario County |
|---------------------|-------------------|
|                     |                   |

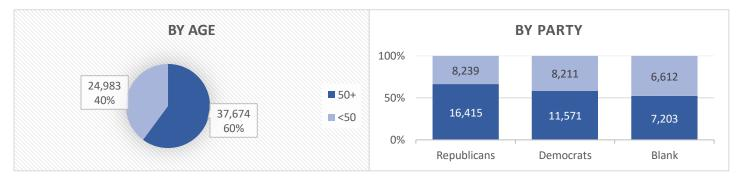
### Voted in a 2022 Election (Primary or Special)



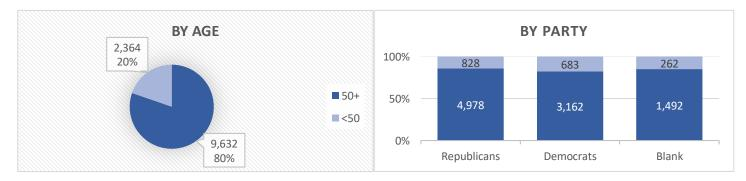
#### **County Registration**



## Voted in the 2020 General Election



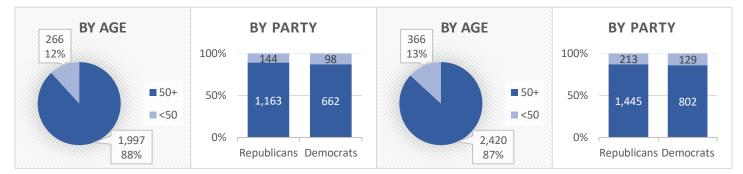
# Voted in <u>all</u> of the last 4 General Elections (2018, 2019, 2020, 2021)



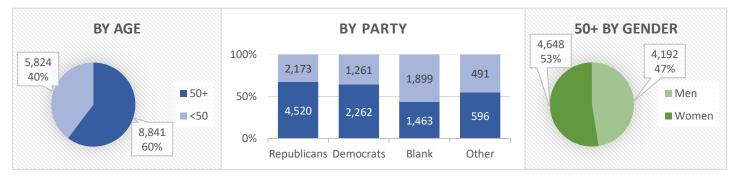
AARP New York Voter Participation Assessment, Page 16 | 75

| Finger Lakes Region | 62 Yates County |
|---------------------|-----------------|
|---------------------|-----------------|

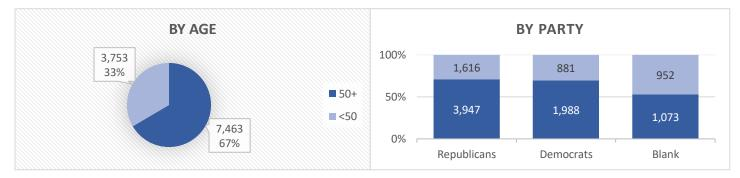
#### Voted in a 2022 Election (Primary or Special)



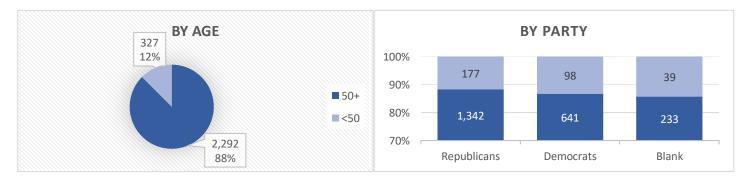
#### **County Registration**



## Voted in the 2020 General Election



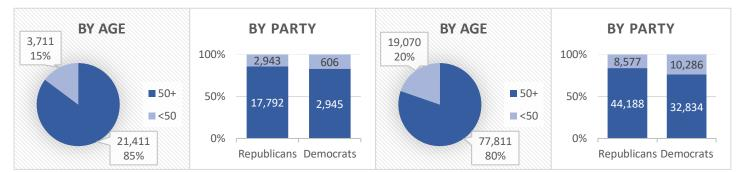
# Voted in all of the last 4 General Elections (2018, 2019, 2020, 2021)



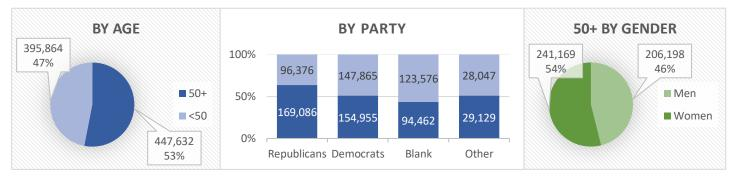
AARP New York Voter Participation Assessment, Page 17 | 75

| Finger Lakes Region | 49 Seneca County |
|---------------------|------------------|
|---------------------|------------------|


#### Voted in a 2022 Election (Primary or Special)



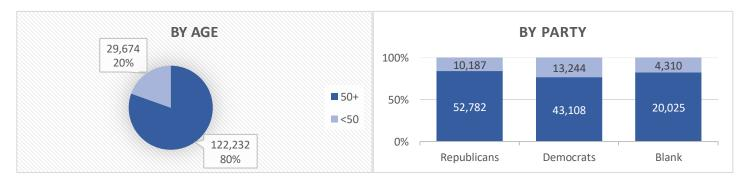
#### **County Registration**



# Voted in the 2020 General Election

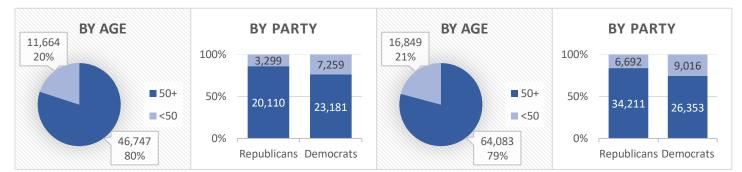


# Voted in all of the last 4 General Elections (2018, 2019, 2020, 2021)

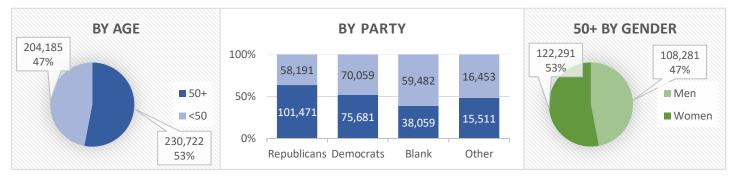


| Southern Tier Region | Regional Summary |
|----------------------|------------------|
|----------------------|------------------|

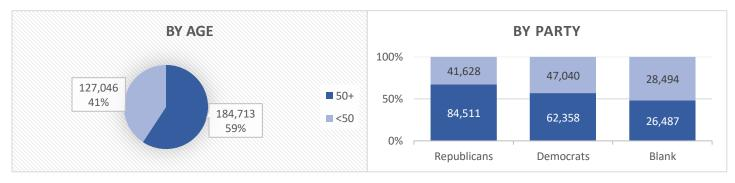
#### Voted in a 2022 Election (Primary or Special)



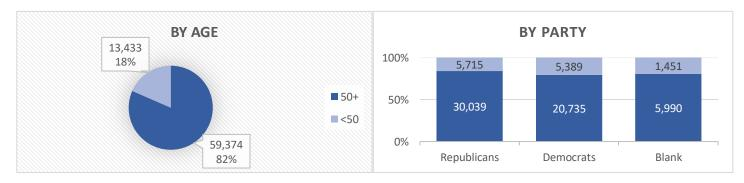
#### **Regional Registration**



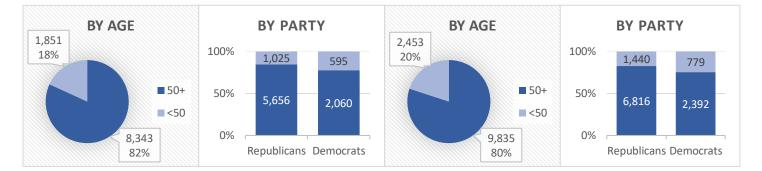
# Voted in the 2020 General Election



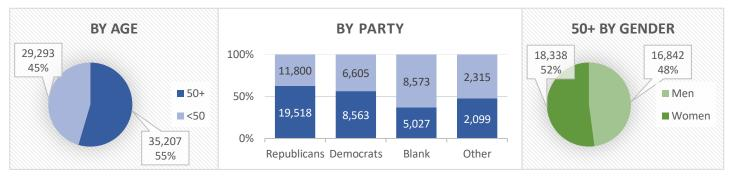
# Voted in all of the last 4 General Elections (2018, 2019, 2020, 2021)



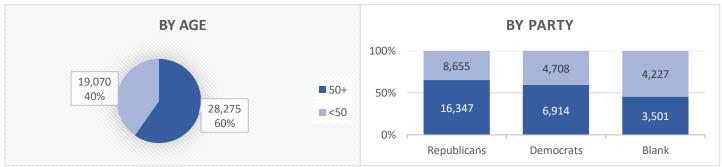
AARP New York Voter Participation Assessment, Page 19 | 75



#### **County Registration**

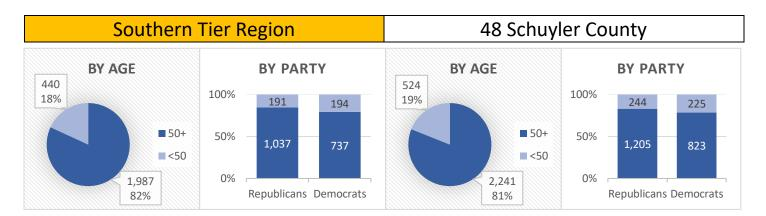


# Voted in the 2020 General Election

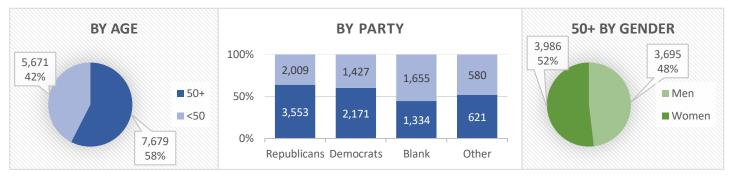


Voted in August 2022 Primary or Special or Special

Voted in a 2022 Election (Primary or Special)



## **County Registration**

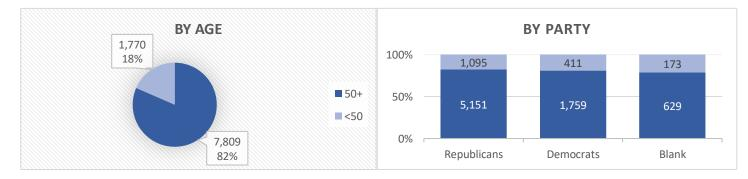


# Voted in the 2020 General Election

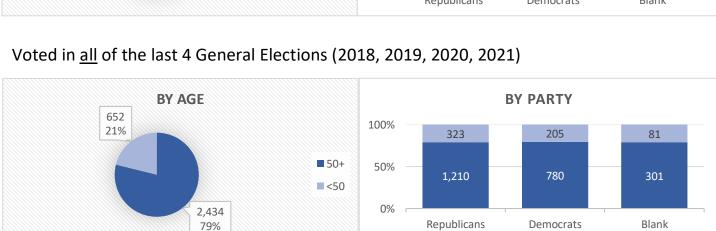
# Voted in August 2022 Primary or Special

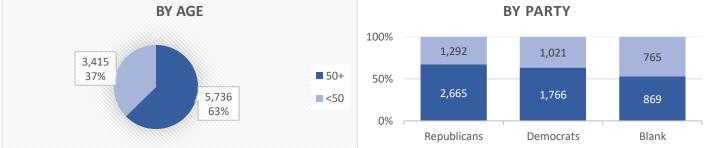
# Voted in a 2022 Election (Primary or Special)

# Voted in <u>all</u> of the last 4 General Elections (2018, 2019, 2020, 2021)



#### AARP New York Voter Participation Assessment, Page 21 | 75

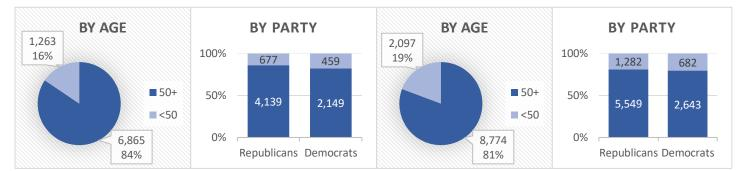




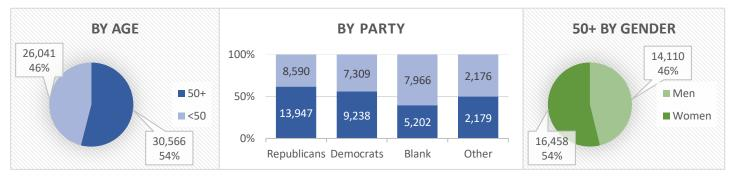
#### AARP New York Voter Participation Assessment, Page 22 | 75

| Southern Tier Region | 08 Chemung County |
|----------------------|-------------------|
|----------------------|-------------------|

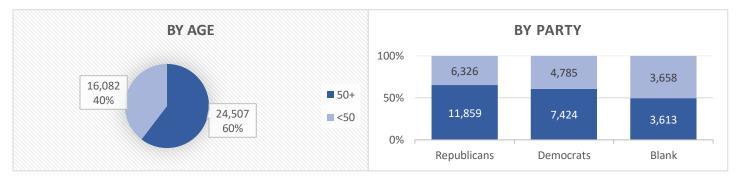
#### Voted in a 2022 Election (Primary or Special)



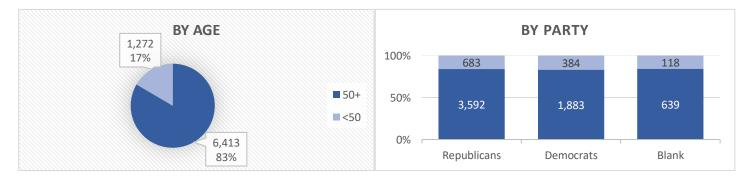
#### **County Registration**



# Voted in the 2020 General Election



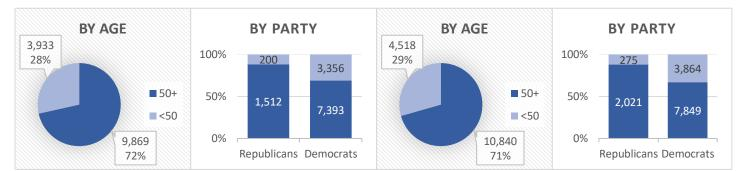
# Voted in all of the last 4 General Elections (2018, 2019, 2020, 2021)



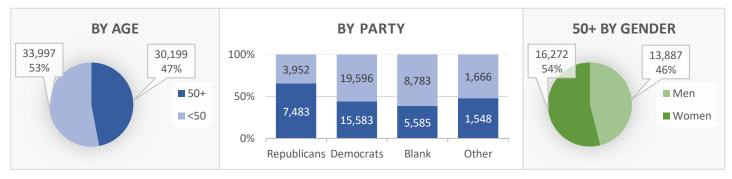
AARP New York Voter Participation Assessment, Page 23 | 75

| Southern Tier Region | 55 Tompkins County |
|----------------------|--------------------|
|----------------------|--------------------|

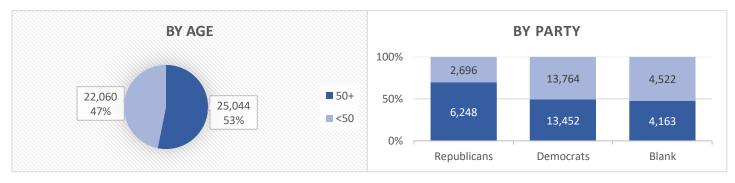
#### Voted in a 2022 Election (Primary or Special)



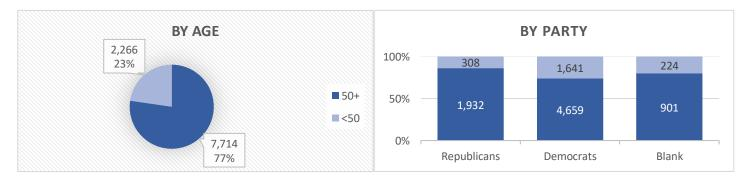
#### **County Registration**



# Voted in the 2020 General Election



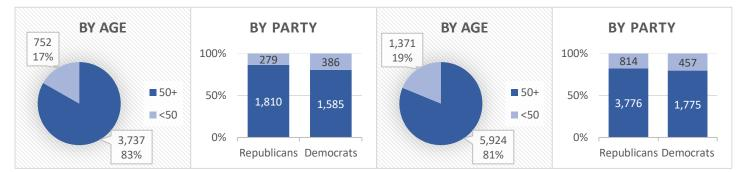
# Voted in all of the last 4 General Elections (2018, 2019, 2020, 2021)



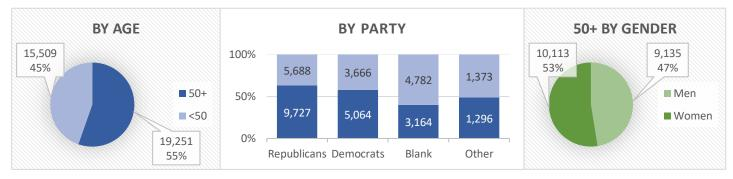
AARP New York Voter Participation Assessment, Page 24 | 75

| Southern Tier Region | 54 Tioga County |
|----------------------|-----------------|
|----------------------|-----------------|

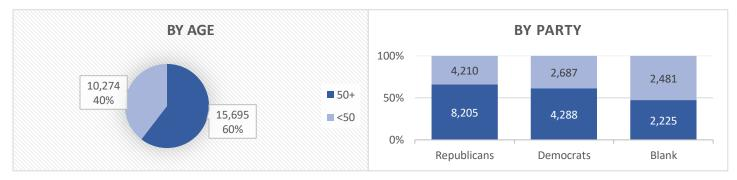
#### Voted in a 2022 Election (Primary or Special)



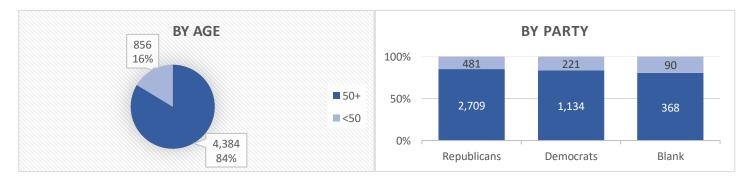
#### **County Registration**



# Voted in the 2020 General Election



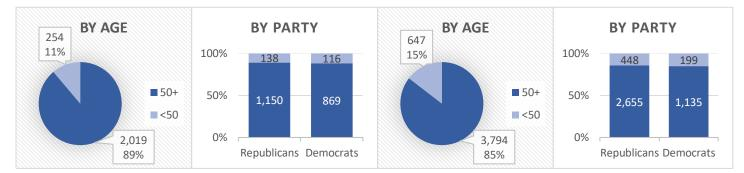
# Voted in <u>all</u> of the last 4 General Elections (2018, 2019, 2020, 2021)



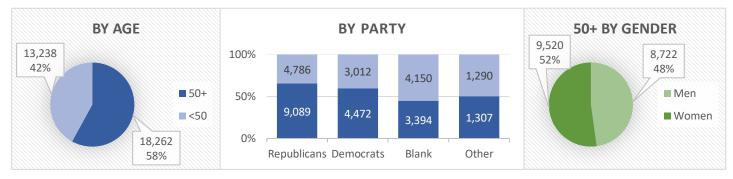
AARP New York Voter Participation Assessment, Page 25 | 75

| Southern Tier Region 09 Chenango County |
|---|
|---|

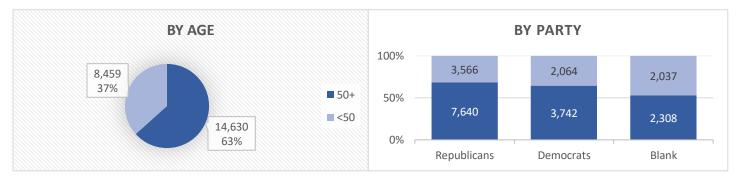
#### Voted in a 2022 Election (Primary or Special)



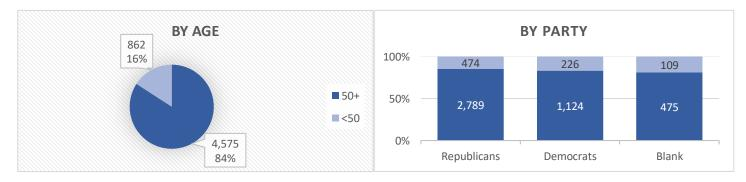
#### **County Registration**



# Voted in the 2020 General Election

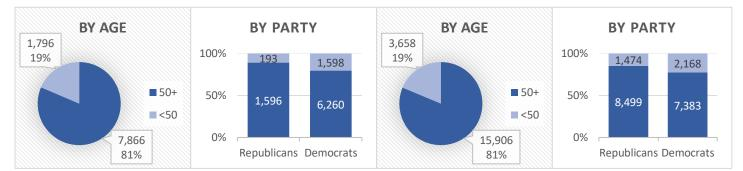


# Voted in all of the last 4 General Elections (2018, 2019, 2020, 2021)

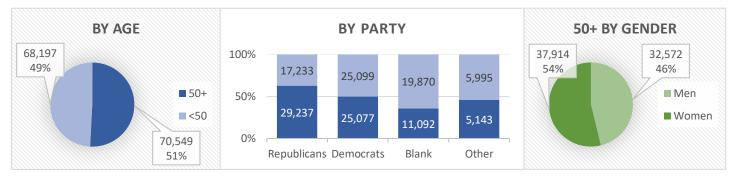


| Southern Tier Region | 04 Broome County |
|----------------------|------------------|
|----------------------|------------------|

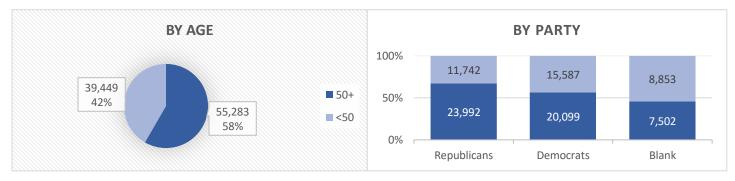
#### Voted in a 2022 Election (Primary or Special)



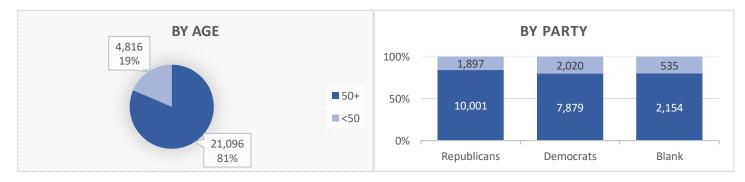
#### **County Registration**



# Voted in the 2020 General Election



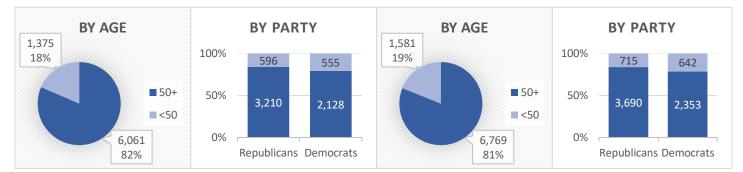
# Voted in <u>all</u> of the last 4 General Elections (2018, 2019, 2020, 2021)



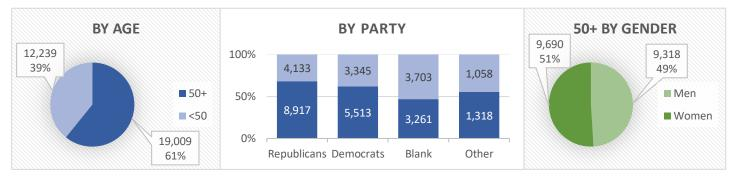
AARP New York Voter Participation Assessment, Page 27 | 75

| Southern Tier Region | 13 Delaware County |
|----------------------|--------------------|
|----------------------|--------------------|

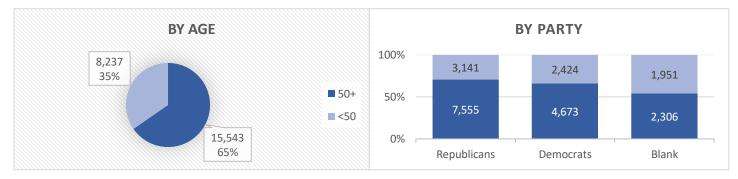
#### Voted in a 2022 Election (Primary or Special)



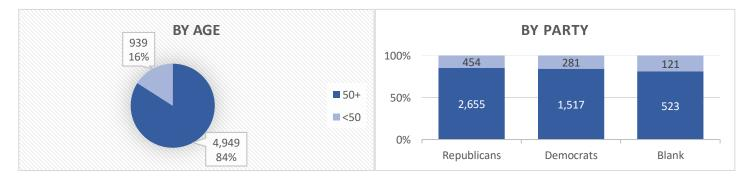
#### **County Registration**



# Voted in the 2020 General Election



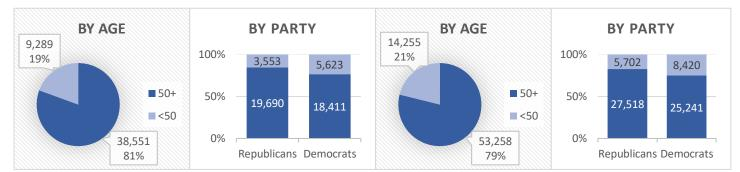
# Voted in <u>all</u> of the last 4 General Elections (2018, 2019, 2020, 2021)



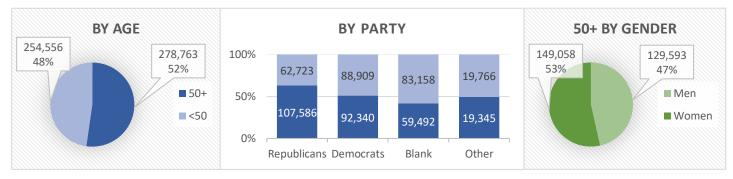
AARP New York Voter Participation Assessment, Page 28 | 75

| Central NY Region | Regional Summary |
|-------------------|------------------|
|                   |                  |

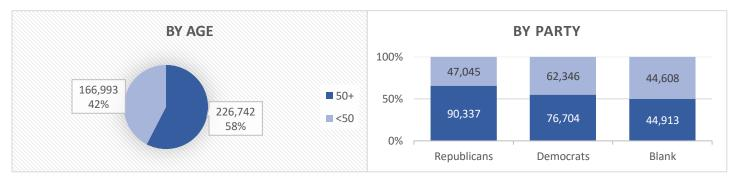
#### Voted in a 2022 Election (Primary or Special)



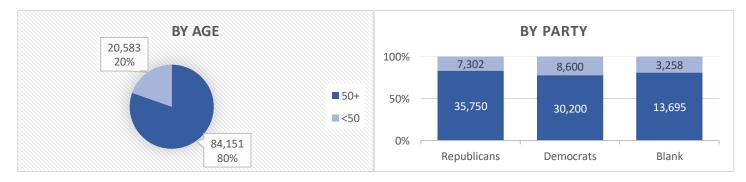
#### **Regional Registration**



# Voted in the 2020 General Election



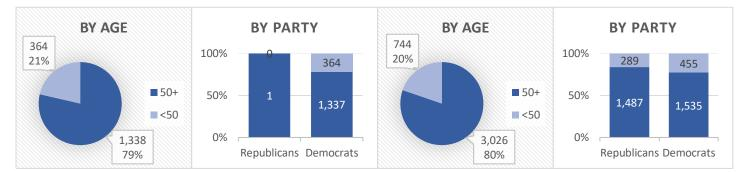
# Voted in all of the last 4 General Elections (2018, 2019, 2020, 2021)



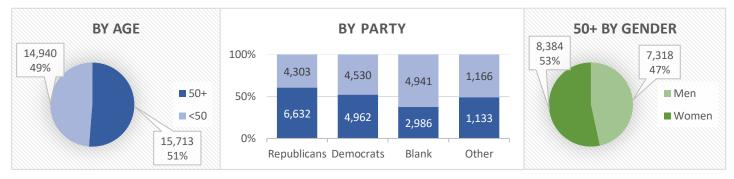
AARP New York Voter Participation Assessment, Page 29 | 75

| Central NY Region | 12 Cortland County |
|-------------------|--------------------|
|-------------------|--------------------|

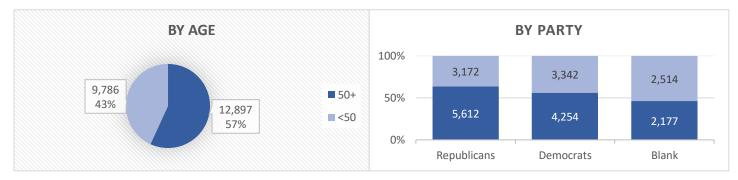
#### Voted in a 2022 Election (Primary or Special)



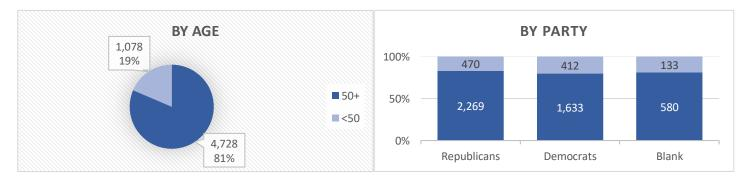
#### **County Registration**



# Voted in the 2020 General Election



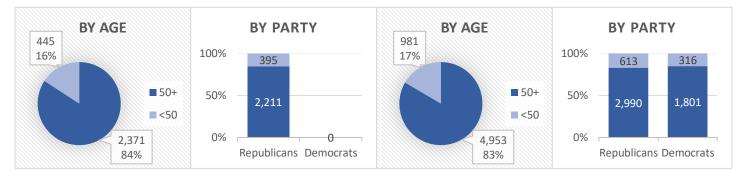
# Voted in all of the last 4 General Elections (2018, 2019, 2020, 2021)



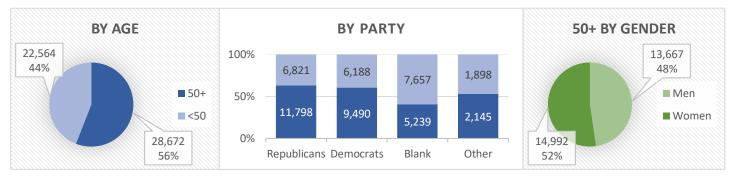
AARP New York Voter Participation Assessment, Page 30 | 75

| Central NY Region | 6 Cayuga County |
|-------------------|-----------------|
|-------------------|-----------------|

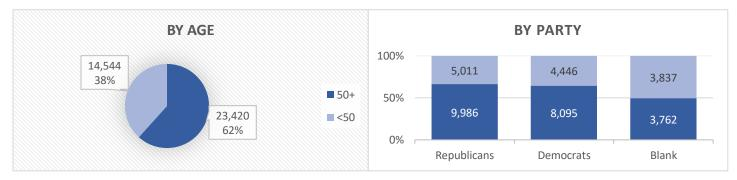
#### Voted in a 2022 Election (Primary or Special)



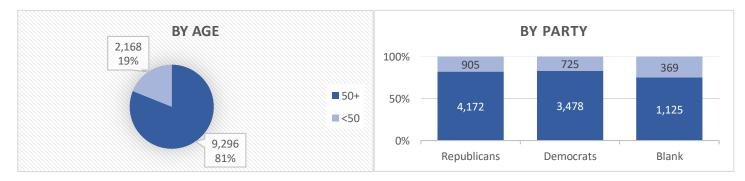
#### **County Registration**



## Voted in the 2020 General Election



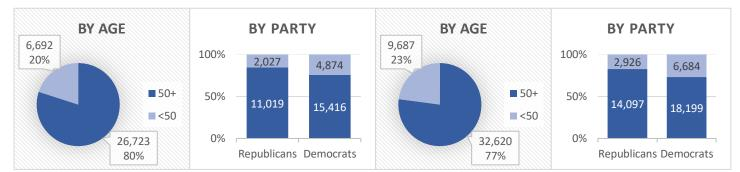
# Voted in <u>all</u> of the last 4 General Elections (2018, 2019, 2020, 2021)



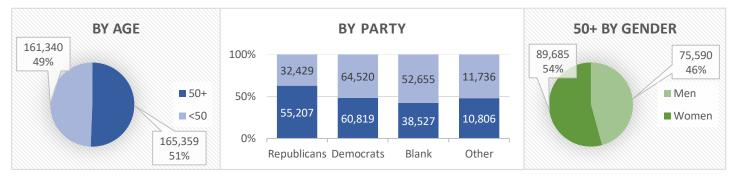
AARP New York Voter Participation Assessment, Page 31 | 75

| Central NY Region | 34 Onondaga County |
|-------------------|--------------------|
|                   |                    |

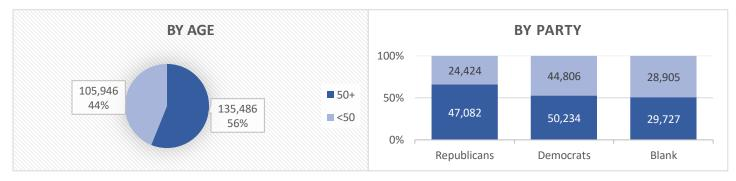
#### Voted in a 2022 Election (Primary or Special)



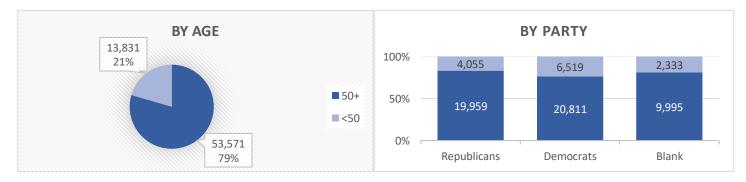
#### **County Registration**



# Voted in the 2020 General Election



# Voted in all of the last 4 General Elections (2018, 2019, 2020, 2021)



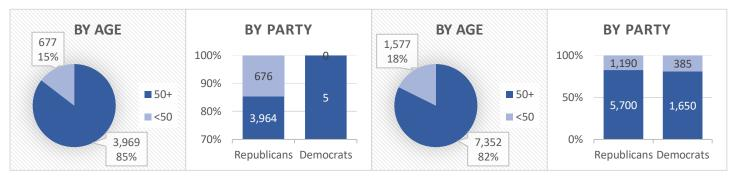
AARP New York Voter Participation Assessment, Page 32 | 75

| Central | NY Region |
|---------|-----------|
|         |           |

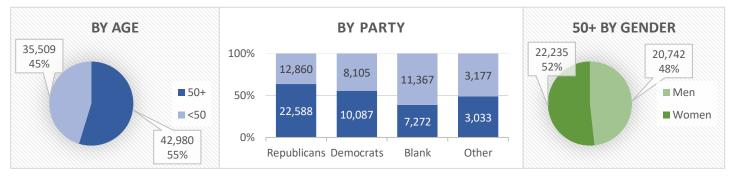
# 38 Oswego County

### Voted in August 2022 Primary or Special

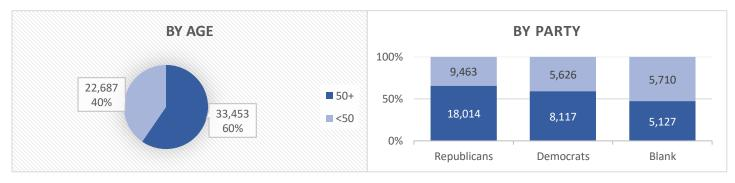
# Voted in a 2022 Election (Primary or Special)



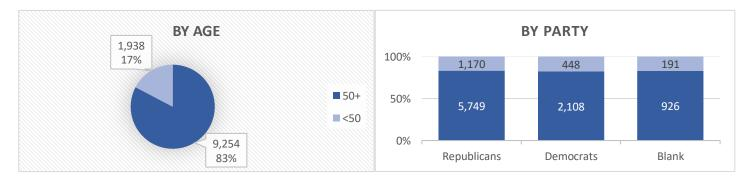
## **County Registration**



# Voted in the 2020 General Election



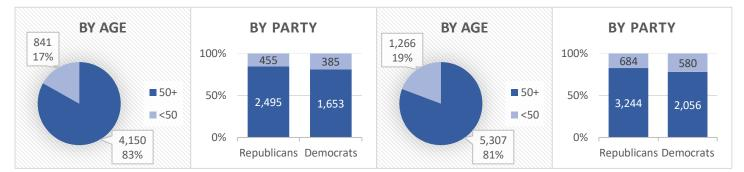
# Voted in all of the last 4 General Elections (2018, 2019, 2020, 2021)



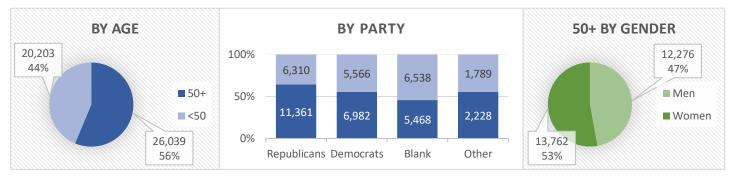
AARP New York Voter Participation Assessment, Page 33 | 75

| Central NY Region | 27 Madison County |
|-------------------|-------------------|
|-------------------|-------------------|

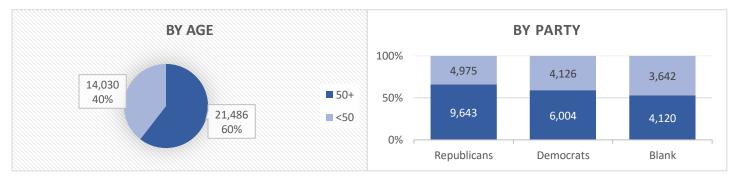
#### Voted in a 2022 Election (Primary or Special)



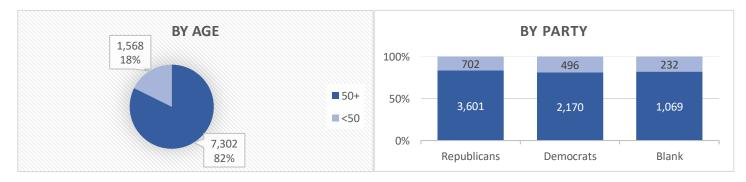
#### **County Registration**



# Voted in the 2020 General Election



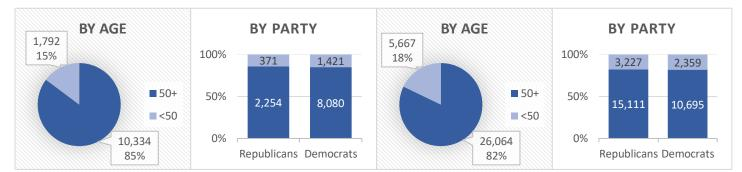
# Voted in all of the last 4 General Elections (2018, 2019, 2020, 2021)



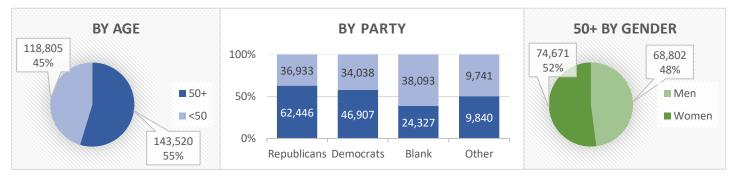
AARP New York Voter Participation Assessment, Page 34 | 75

| North Country Region | Regional Summary |
|----------------------|------------------|
|----------------------|------------------|

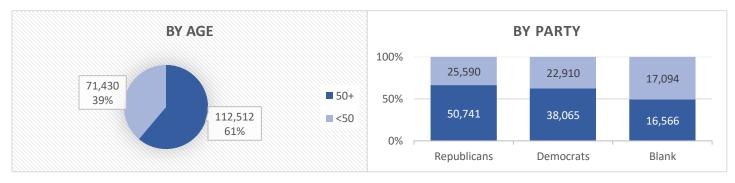
#### Voted in a 2022 Election (Primary or Special)



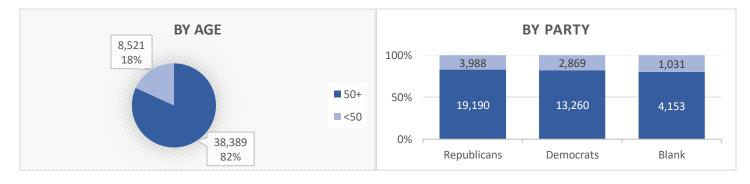
#### **Regional Registration**



# Voted in the 2020 General Election

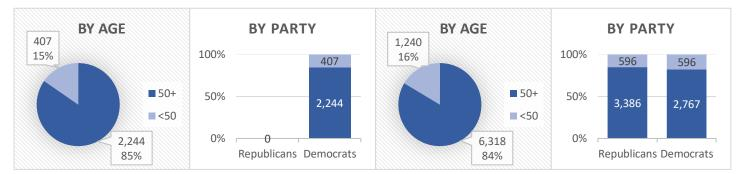


# Voted in all of the last 4 General Elections (2018, 2019, 2020, 2021)

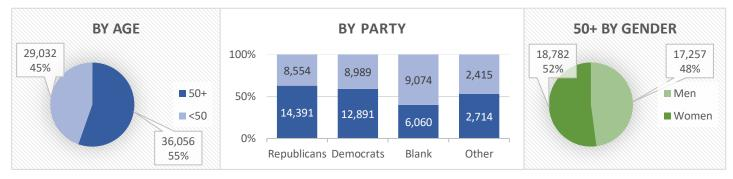


| North Country Region | 50 St. Lawrence County |
|----------------------|------------------------|
|                      |                        |

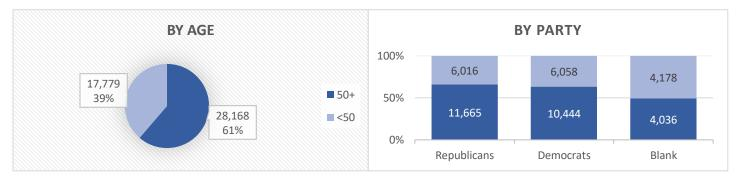
#### Voted in a 2022 Election (Primary or Special)



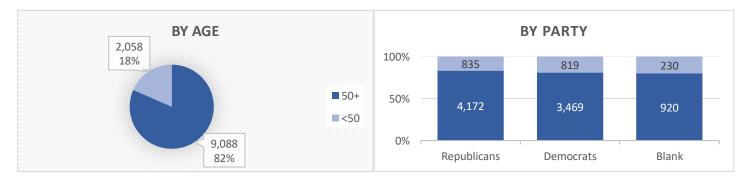
#### **County Registration**



## Voted in the 2020 General Election



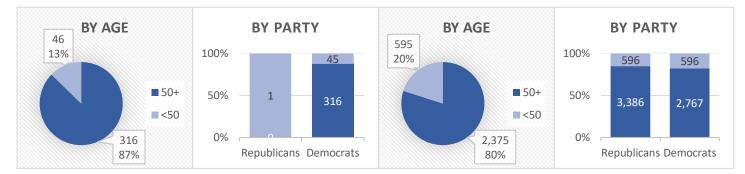
# Voted in all of the last 4 General Elections (2018, 2019, 2020, 2021)



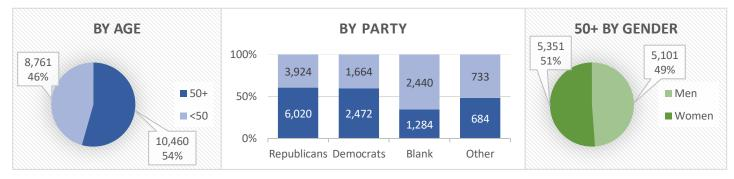
AARP New York Voter Participation Assessment, Page 36 | 75

| North Country Region | 25 Lewis County |
|----------------------|-----------------|
|----------------------|-----------------|

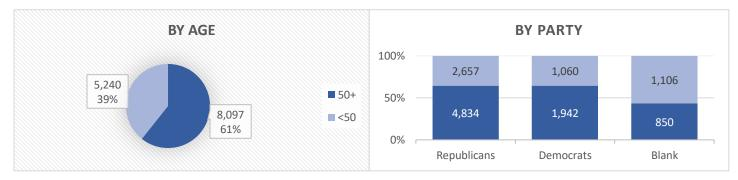
#### Voted in a 2022 Election (Primary or Special)



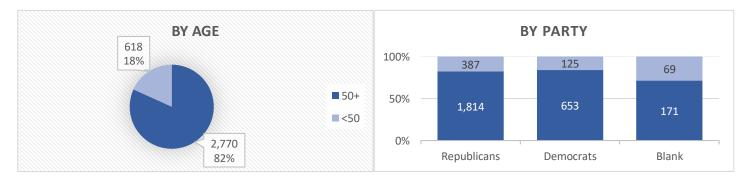
#### **County Registration**



### Voted in the 2020 General Election



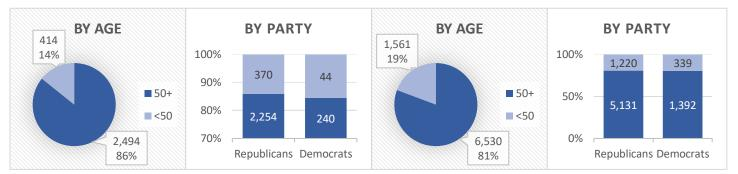
## Voted in <u>all</u> of the last 4 General Elections (2018, 2019, 2020, 2021)



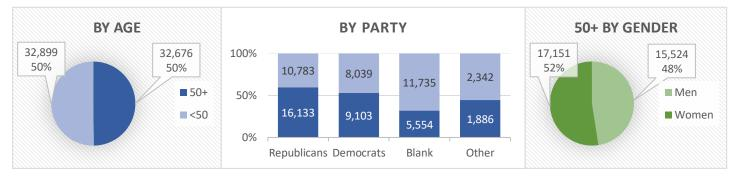
AARP New York Voter Participation Assessment, Page 37 | 75

| North Country Region | 23 Jefferson County |
|----------------------|---------------------|
|----------------------|---------------------|

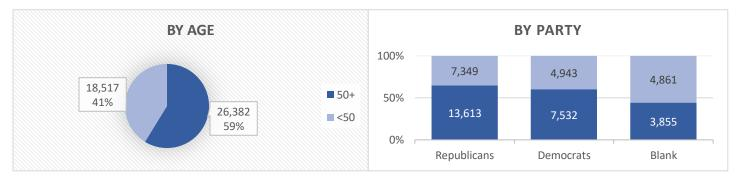
#### Voted in a 2022 Election (Primary or Special)



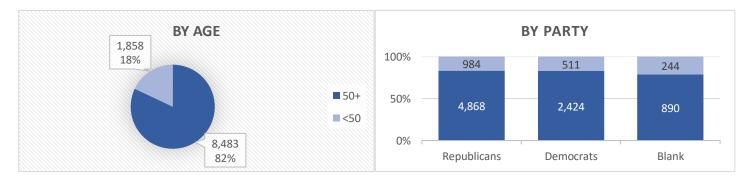
#### **County Registration**



## Voted in the 2020 General Election



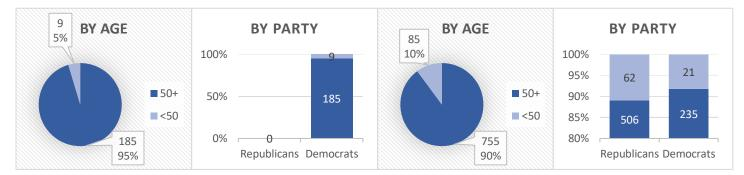
# Voted in all of the last 4 General Elections (2018, 2019, 2020, 2021)



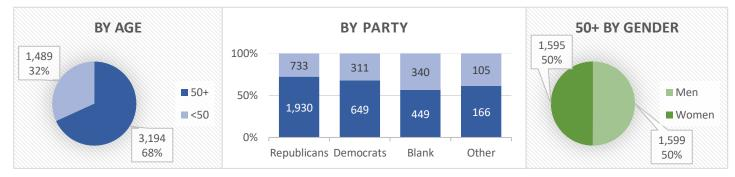
AARP New York Voter Participation Assessment, Page 38 | 75

| North Country Region | 21 Hamilton County |
|----------------------|--------------------|
|----------------------|--------------------|

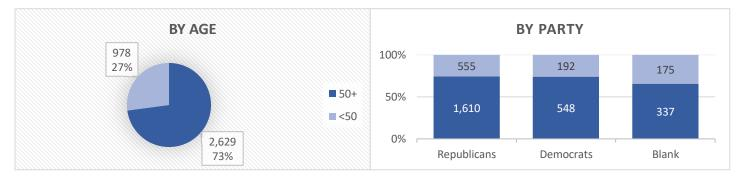
#### Voted in a 2022 Election (Primary or Special)



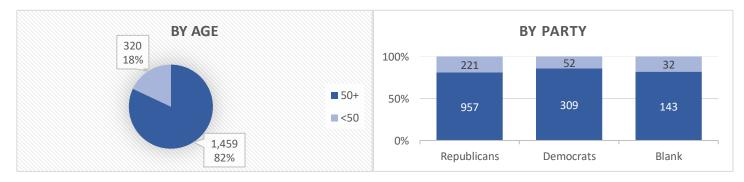
#### **County Registration**



## Voted in the 2020 General Election



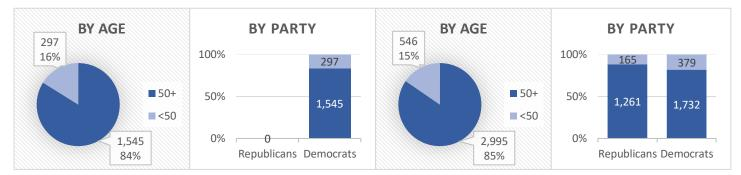
# Voted in all of the last 4 General Elections (2018, 2019, 2020, 2021)



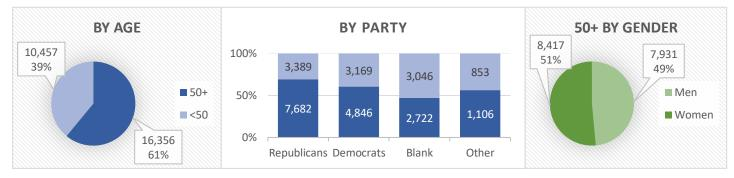
AARP New York Voter Participation Assessment, Page 39 | 75

| North Country Region | 16 Essex County |
|----------------------|-----------------|
|----------------------|-----------------|

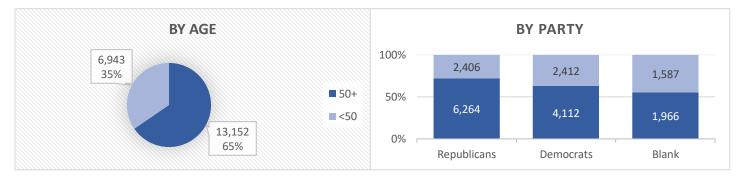
#### Voted in a 2022 Election (Primary or Special)



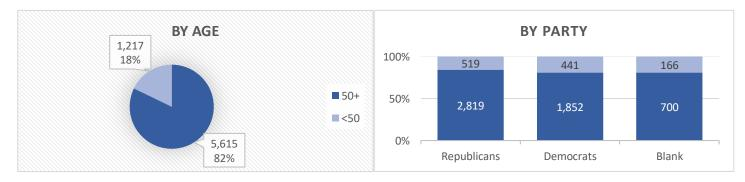
#### **County Registration**



## Voted in the 2020 General Election



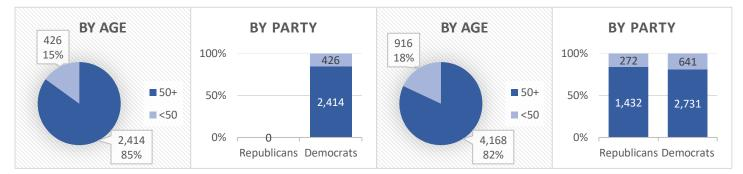
# Voted in all of the last 4 General Elections (2018, 2019, 2020, 2021)



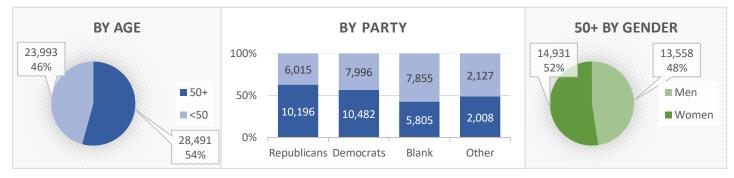
AARP New York Voter Participation Assessment, Page 40 | 75

| North Country Region | 10 Clinton County |
|----------------------|-------------------|
|----------------------|-------------------|

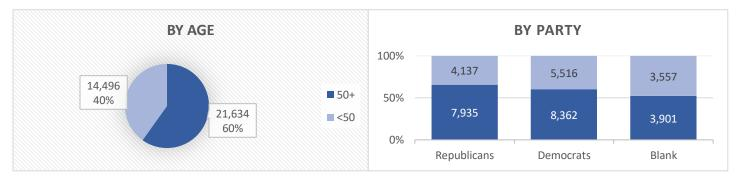
#### Voted in a 2022 Election (Primary or Special)



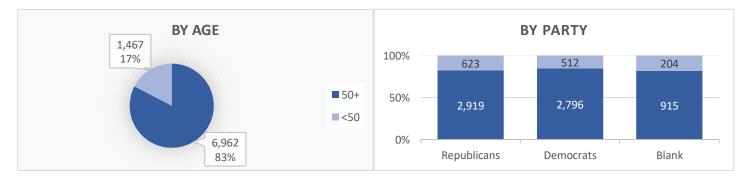
#### **County Registration**



### Voted in the 2020 General Election



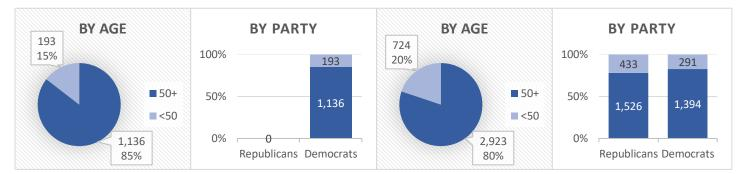
## Voted in all of the last 4 General Elections (2018, 2019, 2020, 2021)



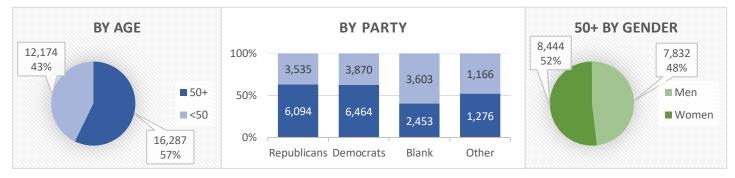
AARP New York Voter Participation Assessment, Page 41 | 75

| North Country Region | 17 Franklin County |
|----------------------|--------------------|
|----------------------|--------------------|

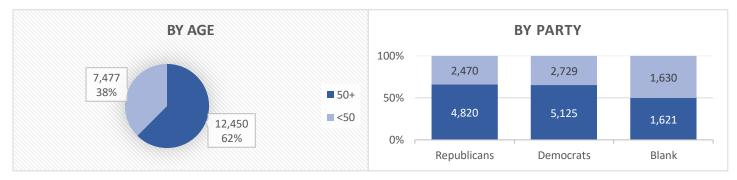
#### Voted in a 2022 Election (Primary or Special)



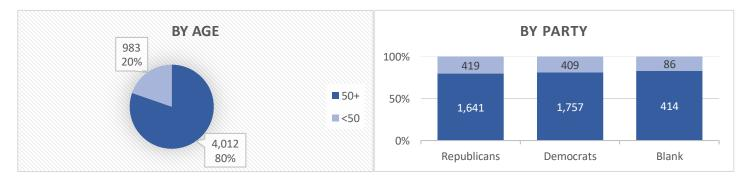
#### **County Registration**



### Voted in the 2020 General Election



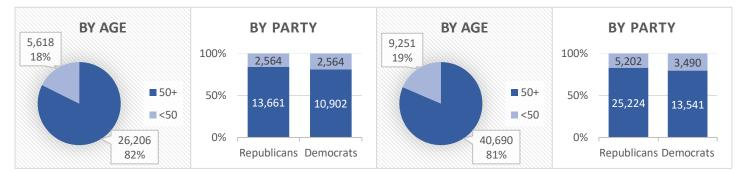
## Voted in all of the last 4 General Elections (2018, 2019, 2020, 2021)



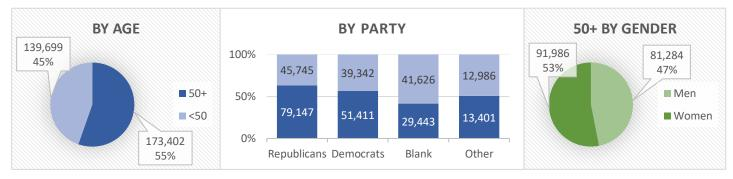
AARP New York Voter Participation Assessment, Page 42 | 75

| Mohawk Valley Region | Regional Summary |
|----------------------|------------------|
|----------------------|------------------|

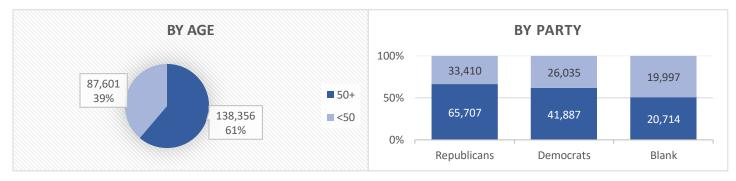
#### Voted in a 2022 Election (Primary or Special)

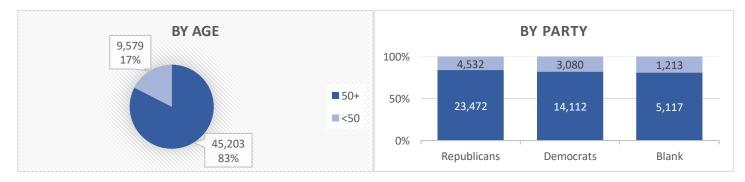


#### **Regional Registration**



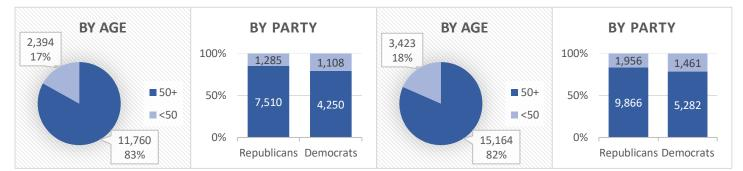
## Voted in the 2020 General Election



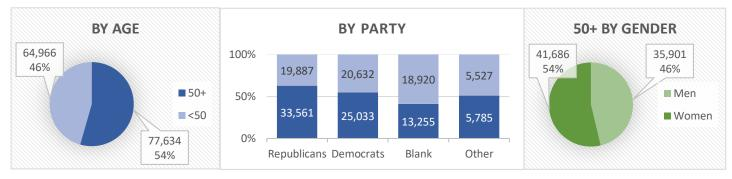


| Mohawk Valley Region | 33 Oneida County |
|----------------------|------------------|
|----------------------|------------------|

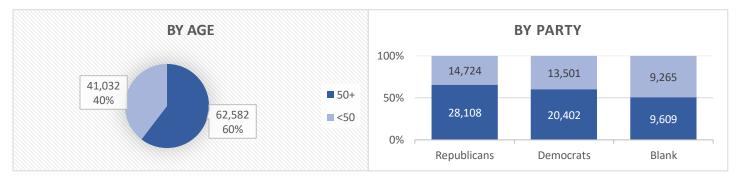
#### Voted in a 2022 Election (Primary or Special)



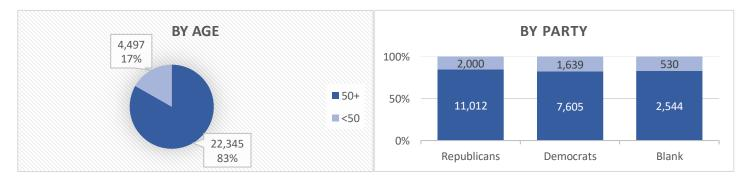
#### **County Registration**



### Voted in the 2020 General Election



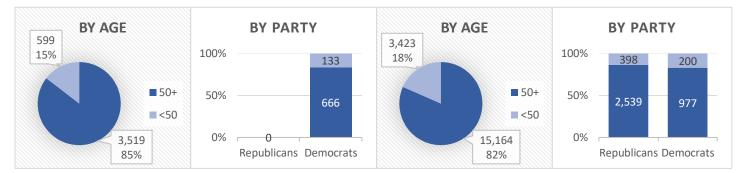
## Voted in all of the last 4 General Elections (2018, 2019, 2020, 2021)



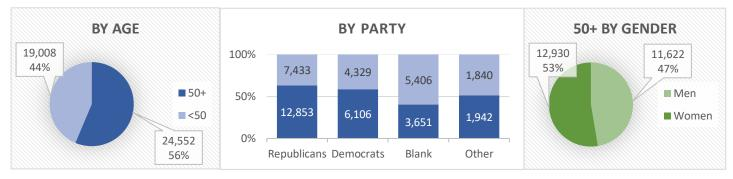
AARP New York Voter Participation Assessment, Page 44 | 75

| Mohawk Valley Region | 22 Herkimer County |
|----------------------|--------------------|
|----------------------|--------------------|

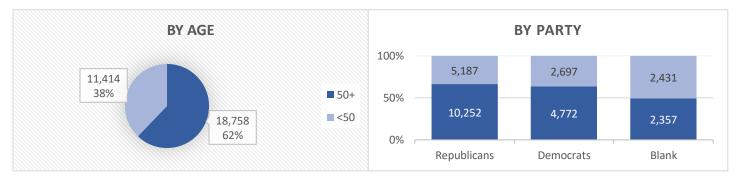
#### Voted in a 2022 Election (Primary or Special)



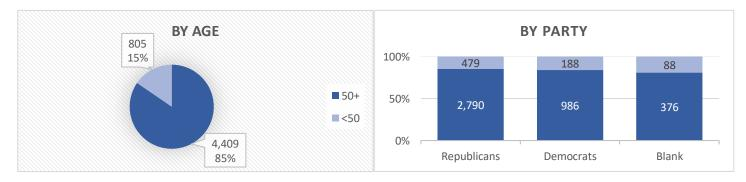
#### **County Registration**



## Voted in the 2020 General Election



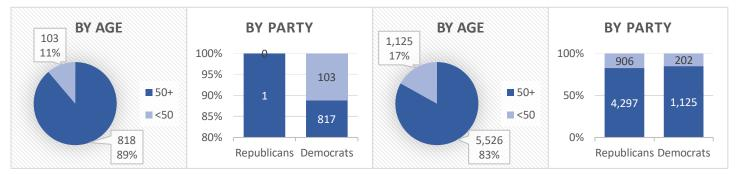
# Voted in all of the last 4 General Elections (2018, 2019, 2020, 2021)



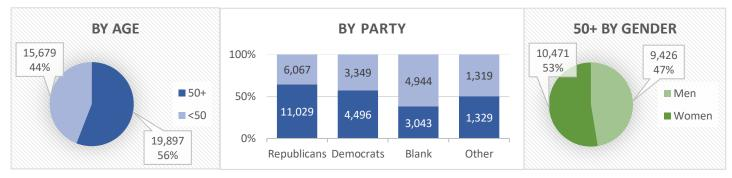
AARP New York Voter Participation Assessment, Page 45 | 75

| Mohawk Valley Region | 18 Fulton County |
|----------------------|------------------|
|----------------------|------------------|

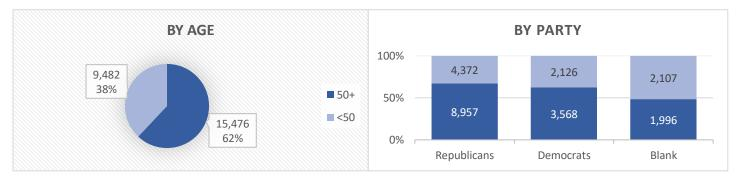
#### Voted in a 2022 Election (Primary or Special)



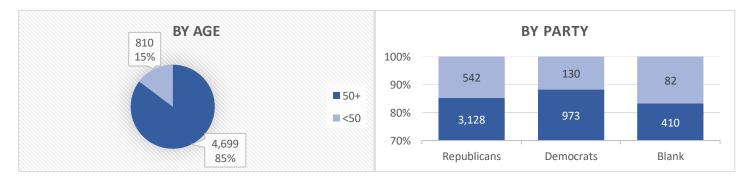
#### **County Registration**



### Voted in the 2020 General Election



## Voted in all of the last 4 General Elections (2018, 2019, 2020, 2021)

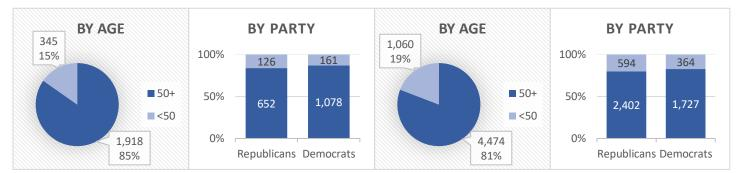


AARP New York Voter Participation Assessment, Page 46 | 75

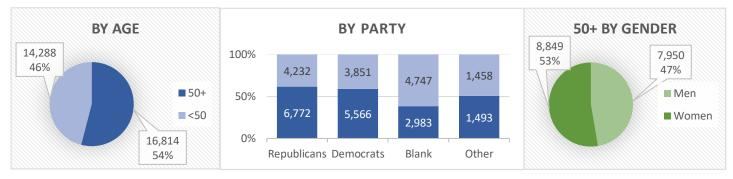
## 29 Montgomery County

#### Voted in August 2022 Primary or Special

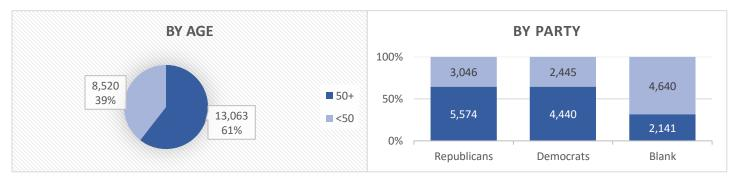
### Voted in a 2022 Election (Primary or Special)



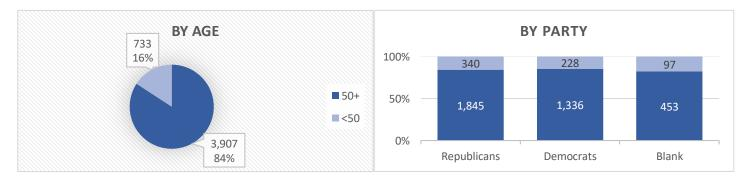
### **County Registration**



# Voted in the 2020 General Election



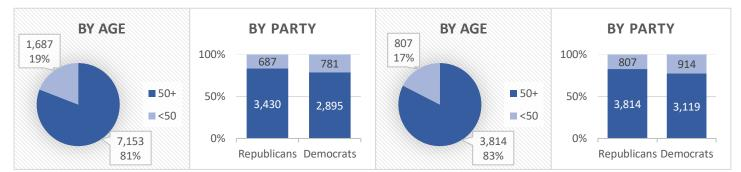
# Voted in <u>all</u> of the last 4 General Elections (2018, 2019, 2020, 2021)



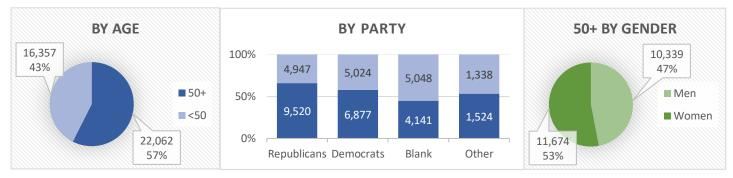
AARP New York Voter Participation Assessment, Page 47 | 75

| Mohawk Valley Region | 39 Otsego County |
|----------------------|------------------|
|----------------------|------------------|

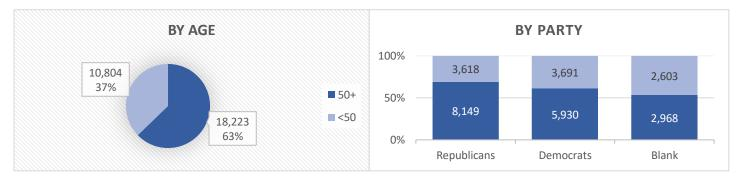
#### Voted in a 2022 Election (Primary or Special)



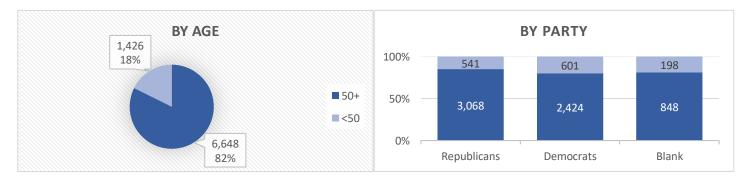
#### **County Registration**



## Voted in the 2020 General Election



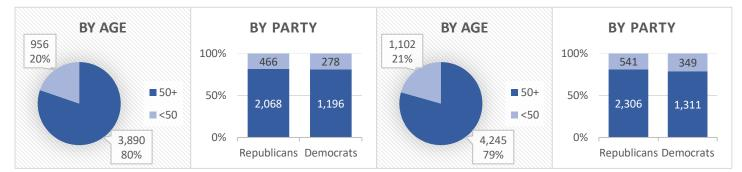
# Voted in all of the last 4 General Elections (2018, 2019, 2020, 2021)



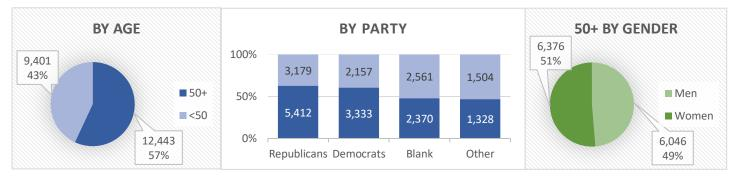
AARP New York Voter Participation Assessment, Page 48 | 75

| Mohawk Valley Region | 47 Schoharie County |
|----------------------|---------------------|
|----------------------|---------------------|

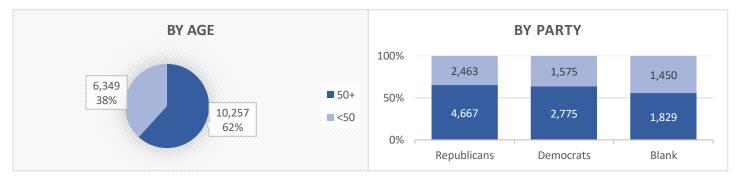
#### Voted in a 2022 Election (Primary or Special)



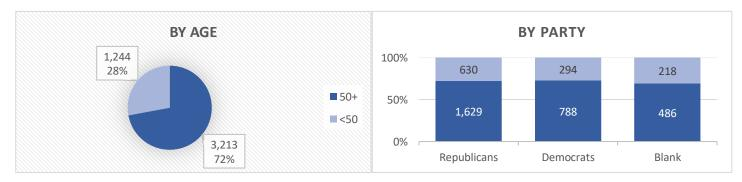
#### **County Registration**



## Voted in the 2020 General Election



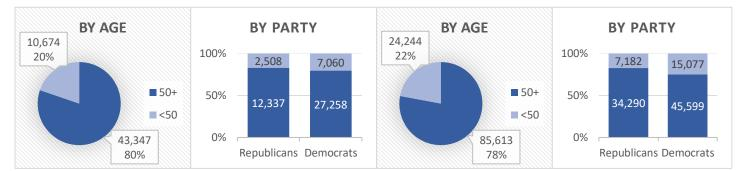
# Voted in all of the last 4 General Elections (2018, 2019, 2020, 2021)



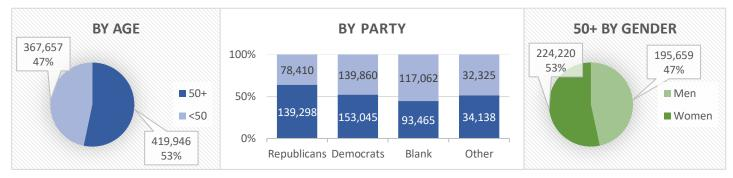
AARP New York Voter Participation Assessment, Page 49 | 75

| Capital District Region | <b>Regional Summary</b> |
|-------------------------|-------------------------|
|-------------------------|-------------------------|

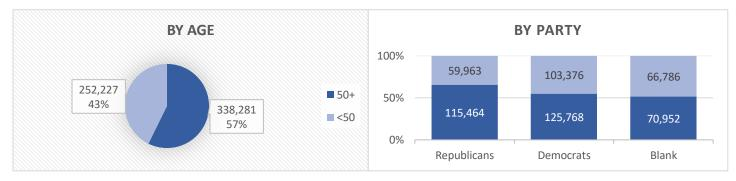
#### Voted in a 2022 Election (Primary or Special)

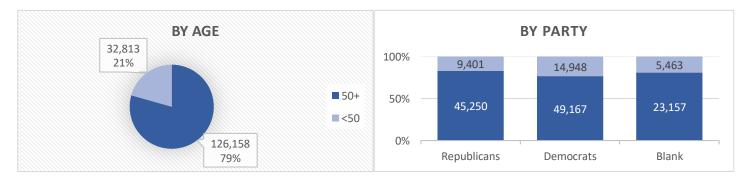


#### **Regional Registration**



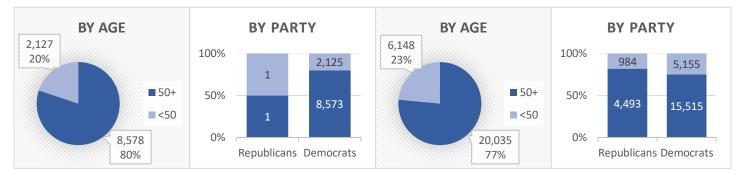
## Voted in the 2020 General Election



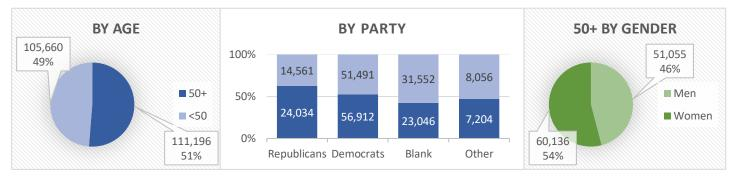


| Capital District Region | 01 Albany County |
|-------------------------|------------------|
|-------------------------|------------------|

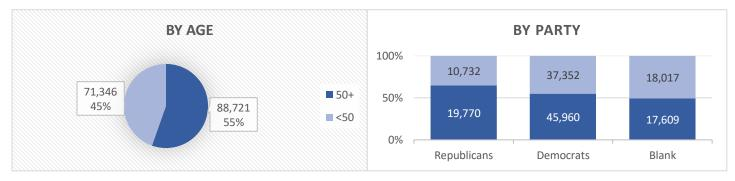
#### Voted in a 2022 Election (Primary or Special)

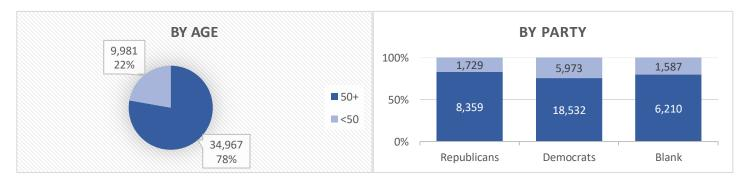


#### **County Registration**



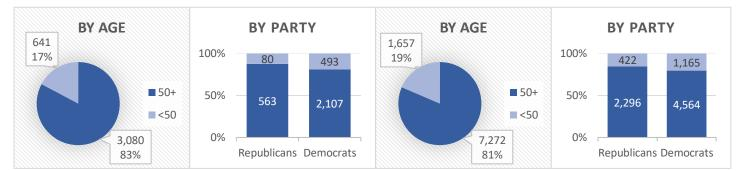
## Voted in the 2020 General Election



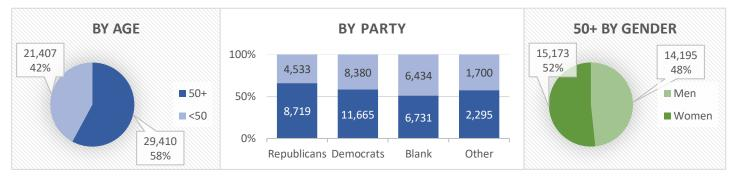


| Capital District Region | 11 Columbia County |
|-------------------------|--------------------|
|-------------------------|--------------------|

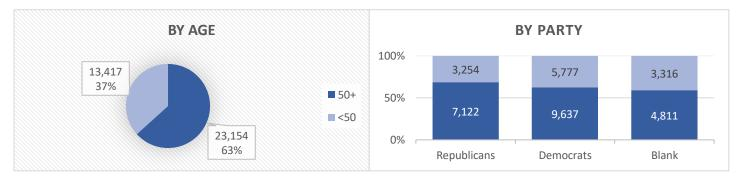
#### Voted in a 2022 Election (Primary or Special)

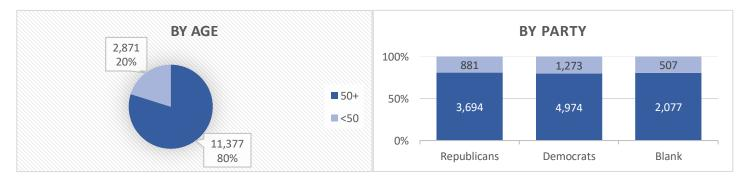


#### **County Registration**



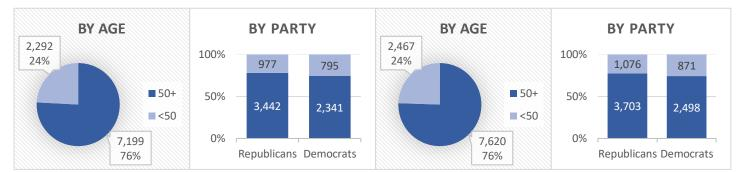
### Voted in the 2020 General Election



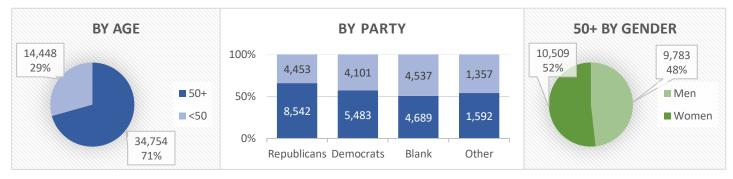


| Capital District Region | 20 Greene County |
|-------------------------|------------------|
|-------------------------|------------------|

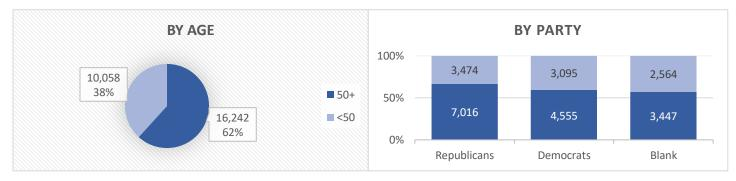
#### Voted in a 2022 Election (Primary or Special)



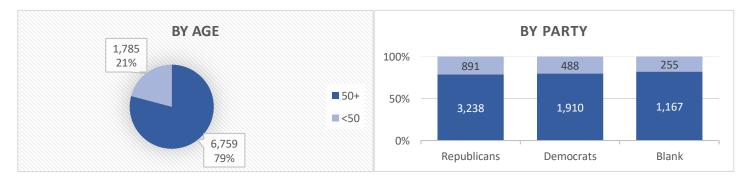
#### **County Registration**



## Voted in the 2020 General Election



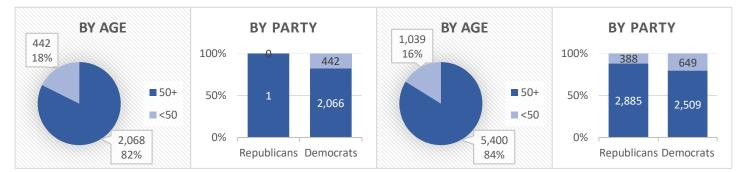
## Voted in all of the last 4 General Elections (2018, 2019, 2020, 2021)



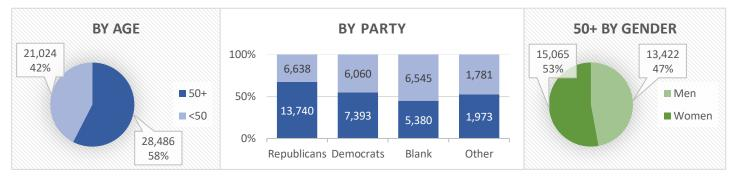
AARP New York Voter Participation Assessment, Page 53 | 75

| Capital District Region | 57 Warren County |
|-------------------------|------------------|
|-------------------------|------------------|

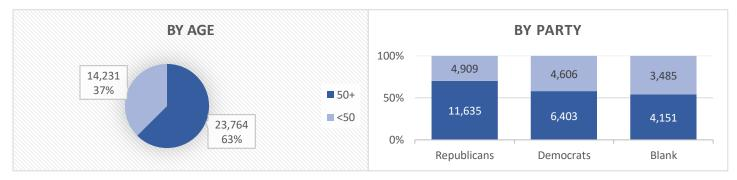
#### Voted in a 2022 Election (Primary or Special)



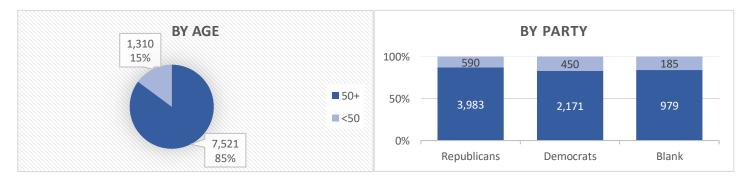
#### **County Registration**



## Voted in the 2020 General Election



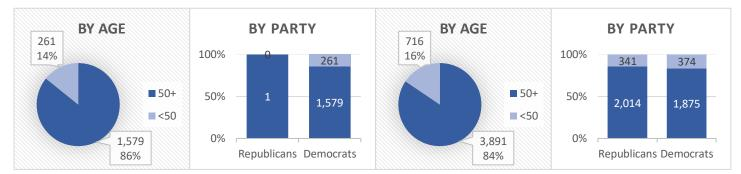
## Voted in all of the last 4 General Elections (2018, 2019, 2020, 2021)



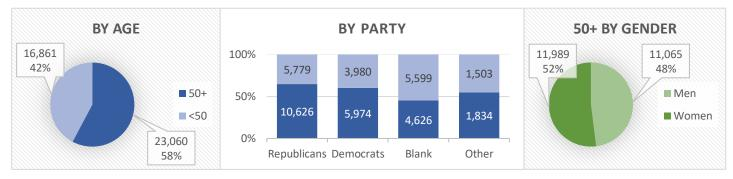
AARP New York Voter Participation Assessment, Page 54 | 75

| Capital District Region | 58 Washington County |
|-------------------------|----------------------|
|-------------------------|----------------------|

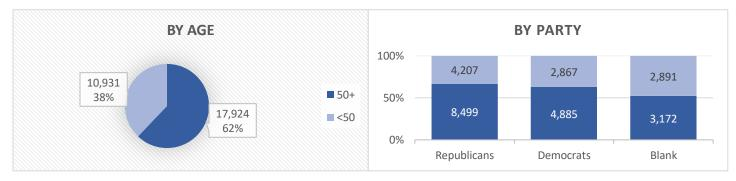
#### Voted in a 2022 Election (Primary or Special)



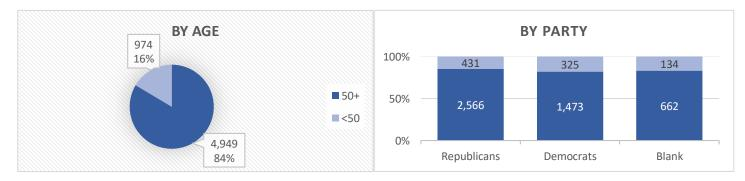
#### **County Registration**



## Voted in the 2020 General Election



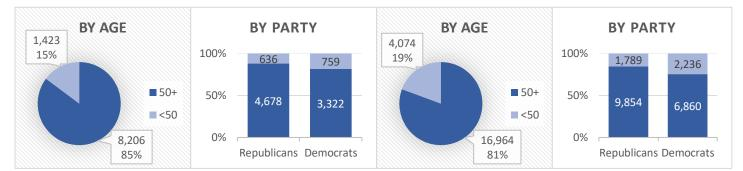
# Voted in all of the last 4 General Elections (2018, 2019, 2020, 2021)



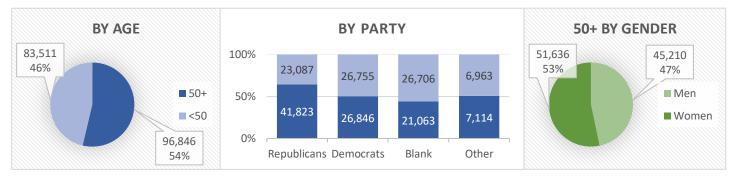
AARP New York Voter Participation Assessment, Page 55 | 75

| Capital District Region | 45 Saratoga County |
|-------------------------|--------------------|
|-------------------------|--------------------|

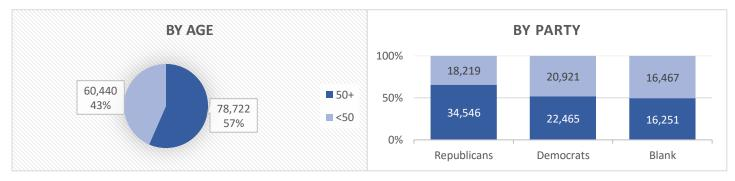
#### Voted in a 2022 Election (Primary or Special)



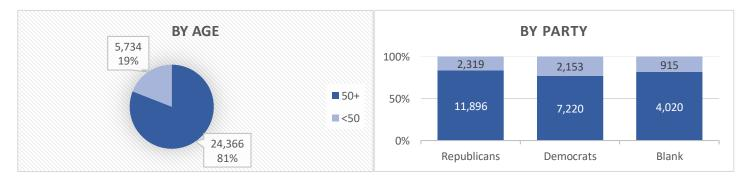
#### **County Registration**



## Voted in the 2020 General Election



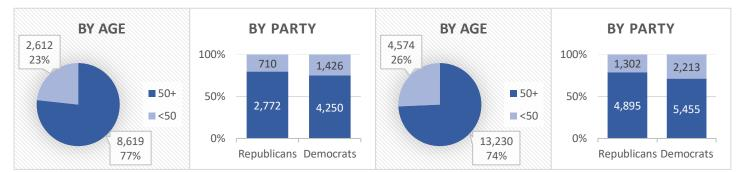
# Voted in all of the last 4 General Elections (2018, 2019, 2020, 2021)



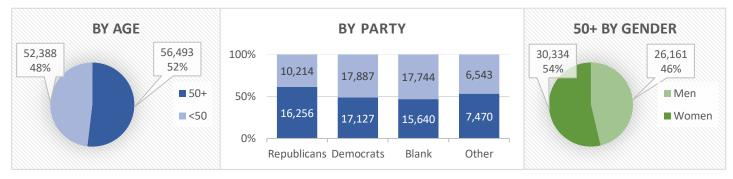
AARP New York Voter Participation Assessment, Page 56 | 75

| Capital District Region | 42 Rensselaer County |
|-------------------------|----------------------|
|-------------------------|----------------------|

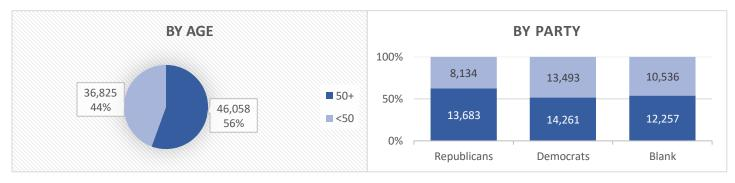
#### Voted in a 2022 Election (Primary or Special)



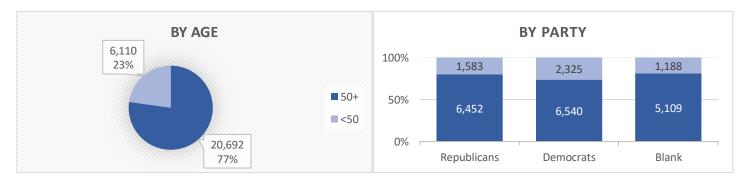
#### **County Registration**



## Voted in the 2020 General Election

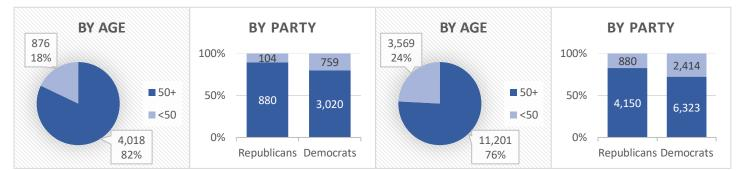


# Voted in <u>all</u> of the last 4 General Elections (2018, 2019, 2020, 2021)

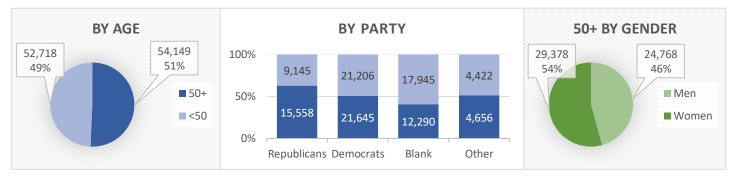


AARP New York Voter Participation Assessment, Page 57 | 75

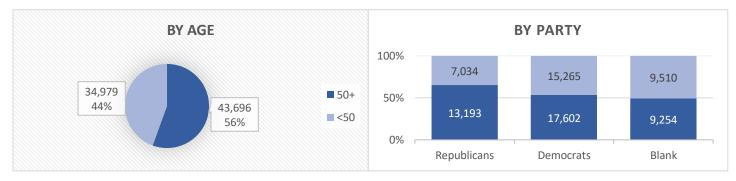
#### Voted in a 2022 Election (Primary or Special)

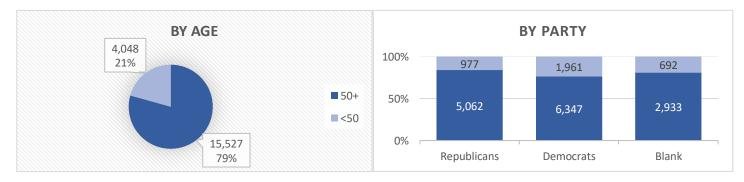


#### **County Registration**



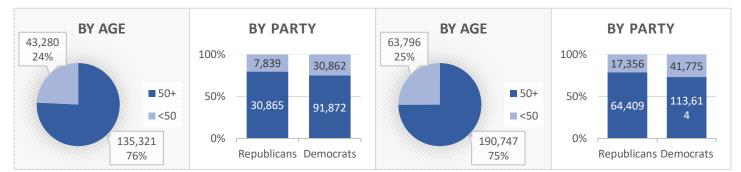
## Voted in the 2020 General Election



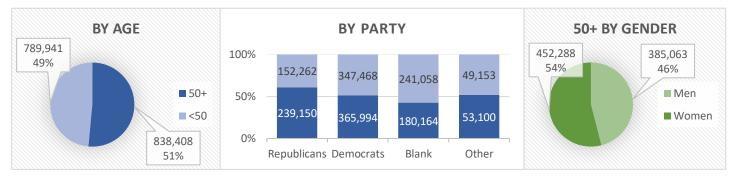


| Hudson Valley Region | Regional Summary |
|----------------------|------------------|
|----------------------|------------------|

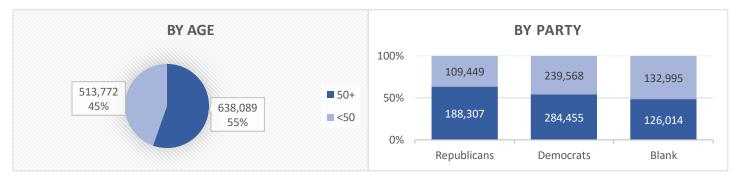
#### Voted in a 2022 Election (Primary or Special)

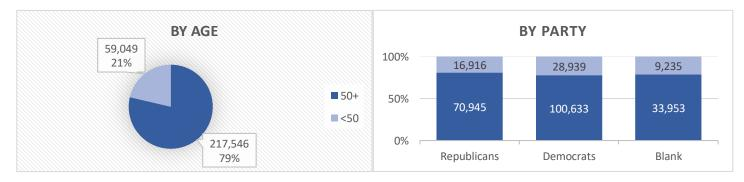


#### **Regional Registration**



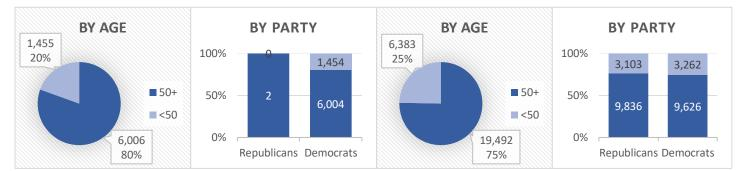
## Voted in the 2020 General Election



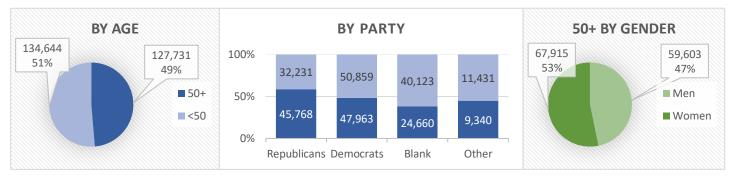


| Hudson Valley Region | 36 Orange County |
|----------------------|------------------|
|----------------------|------------------|

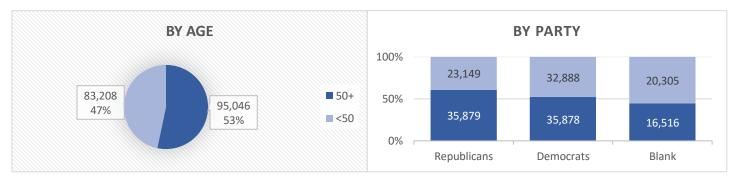
#### Voted in a 2022 Election (Primary or Special)

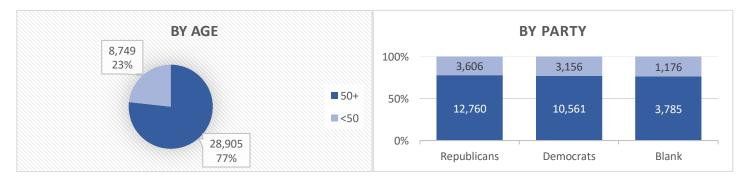


#### **County Registration**



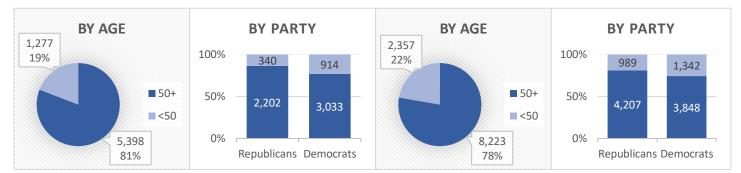
## Voted in the 2020 General Election



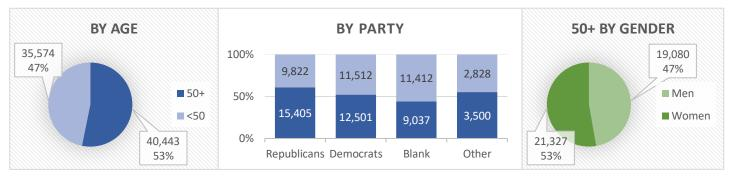


| Hudson Valley Region | 40 Putnam County |
|----------------------|------------------|
|----------------------|------------------|

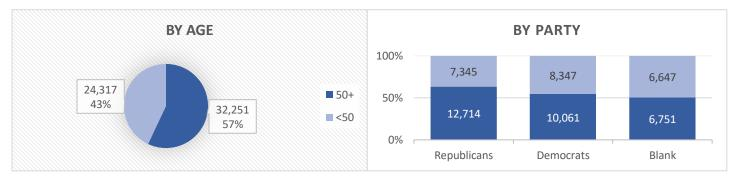
#### Voted in a 2022 Election (Primary or Special)



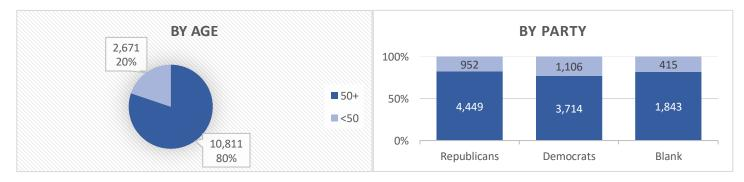
#### **County Registration**



## Voted in the 2020 General Election

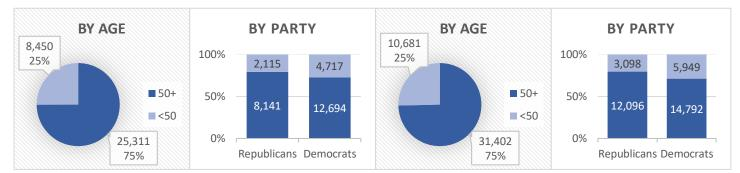


# Voted in all of the last 4 General Elections (2018, 2019, 2020, 2021)

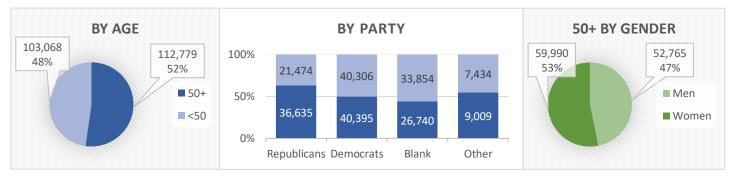


AARP New York Voter Participation Assessment, Page 61 | 75

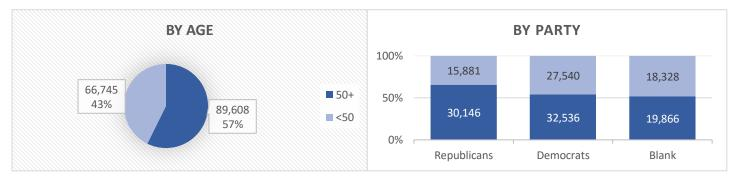
#### Voted in a 2022 Election (Primary or Special)

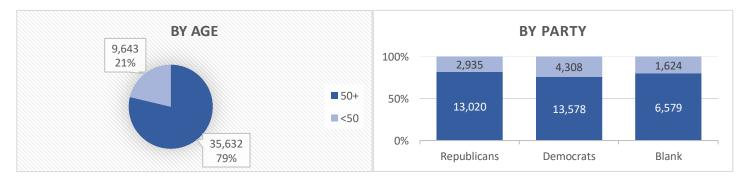


### **County Registration**



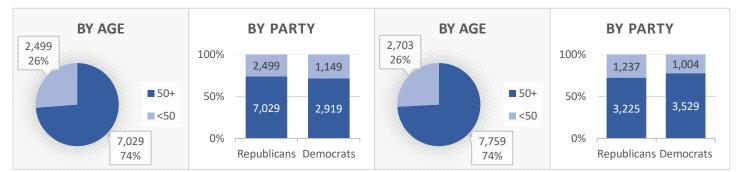
## Voted in the 2020 General Election



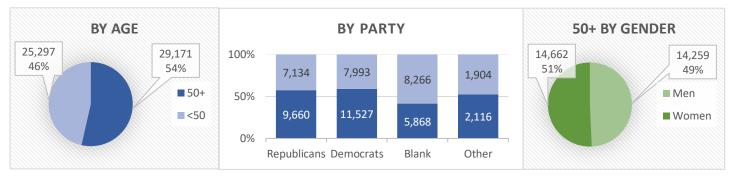


| Hudson Valley Region | 53 Sullivan County |
|----------------------|--------------------|
|----------------------|--------------------|

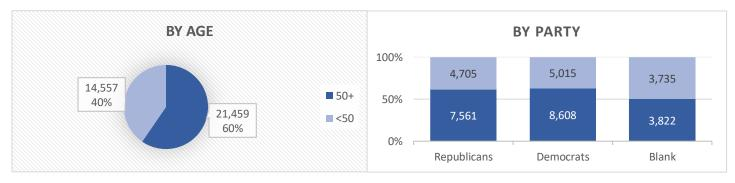
#### Voted in a 2022 Election (Primary or Special)



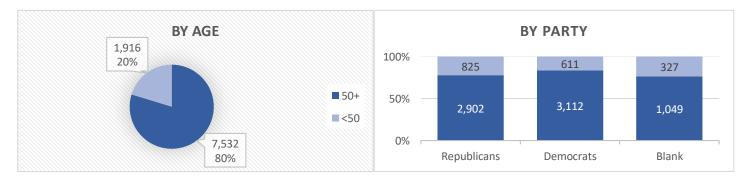
#### **County Registration**



## Voted in the 2020 General Election



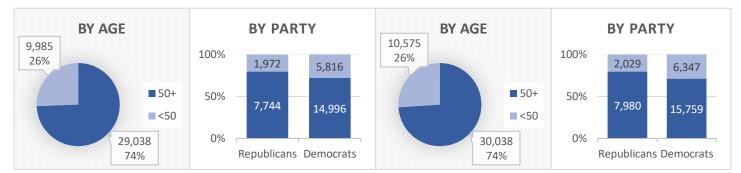
# Voted in <u>all</u> of the last 4 General Elections (2018, 2019, 2020, 2021)



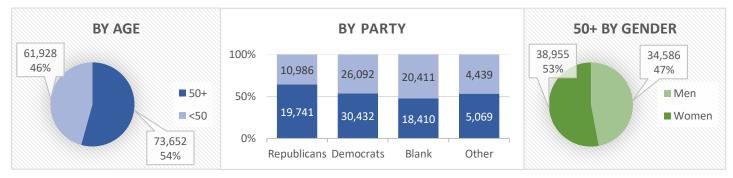
AARP New York Voter Participation Assessment, Page 63 | 75

| Hudson Valley Region | 56 Ulster County |
|----------------------|------------------|
|----------------------|------------------|

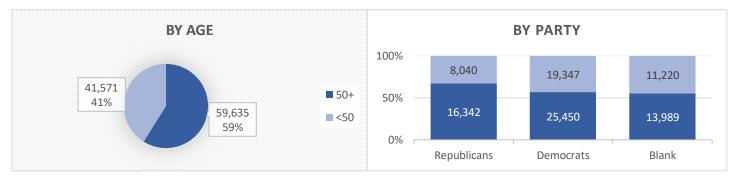
#### Voted in a 2022 Election (Primary or Special)



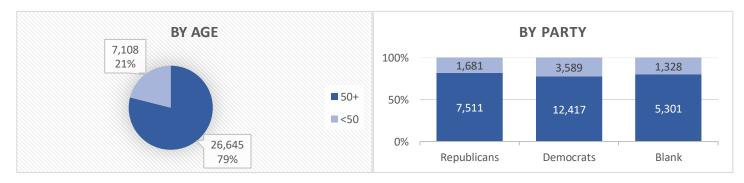
#### **County Registration**



## Voted in the 2020 General Election



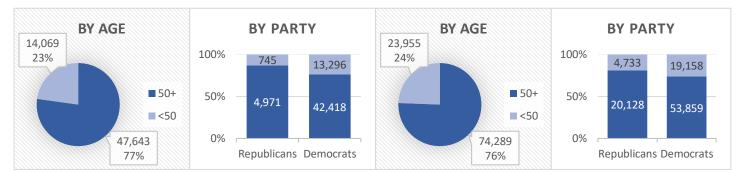
## Voted in <u>all</u> of the last 4 General Elections (2018, 2019, 2020, 2021)



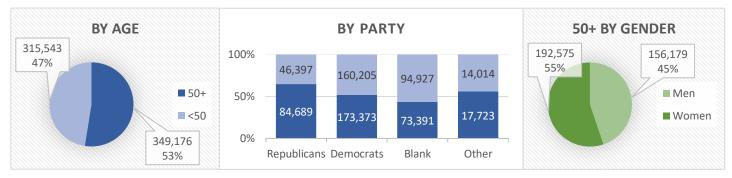
AARP New York Voter Participation Assessment, Page 64 | 75

| Hudson Valley Region | 60 Westchester County |
|----------------------|-----------------------|
|----------------------|-----------------------|

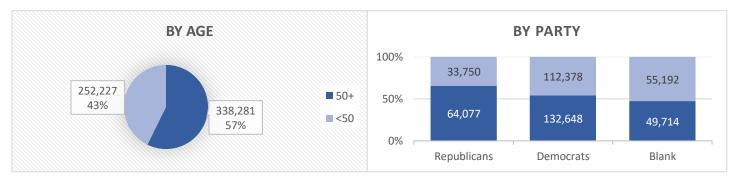
#### Voted in a 2022 Election (Primary or Special)



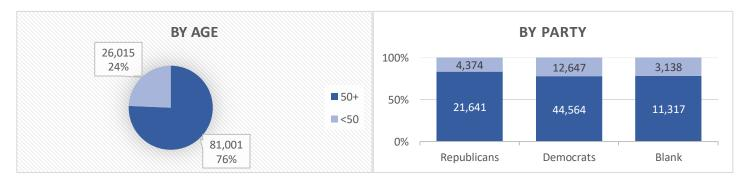
#### **County Registration**



## Voted in the 2020 General Election



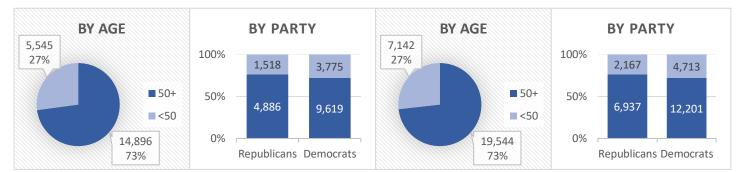
# Voted in all of the last 4 General Elections (2018, 2019, 2020, 2021)



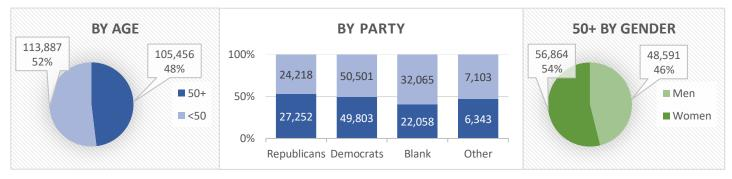
AARP New York Voter Participation Assessment, Page 65 | 75

| Hudson Valley Region | 44 Rockland County |
|----------------------|--------------------|
|----------------------|--------------------|

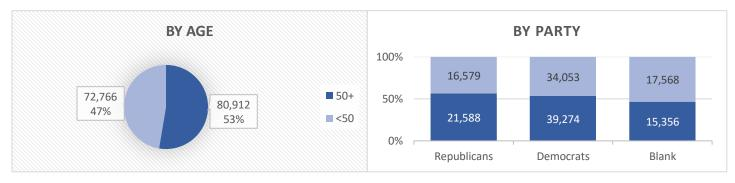
#### Voted in a 2022 Election (Primary or Special)



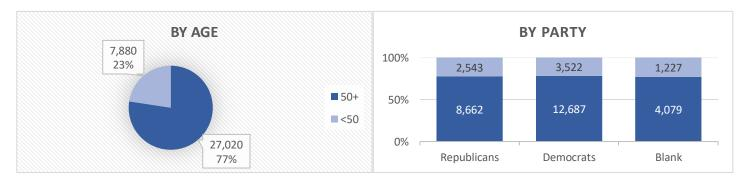
#### **County Registration**



## Voted in the 2020 General Election



# Voted in <u>all</u> of the last 4 General Elections (2018, 2019, 2020, 2021)



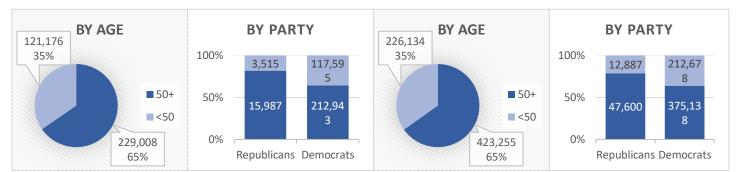
AARP New York Voter Participation Assessment, Page 66 | 75

| New York C | ity Region |
|------------|------------|
|------------|------------|

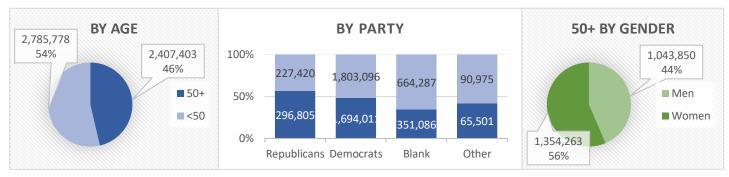
## **Regional Summary**

### Voted in August 2022 Primary or Special

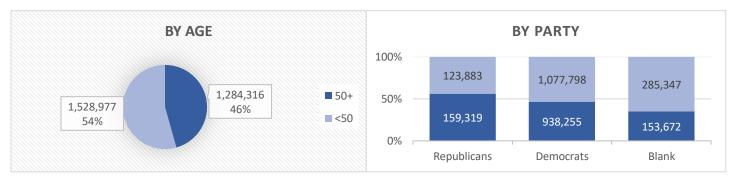
## Voted in a 2022 Election (Primary or Special)

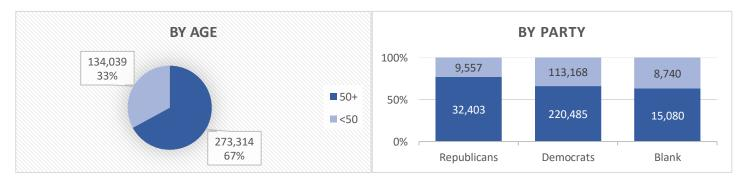


### **Regional Registration**



# Voted in the 2020 General Election



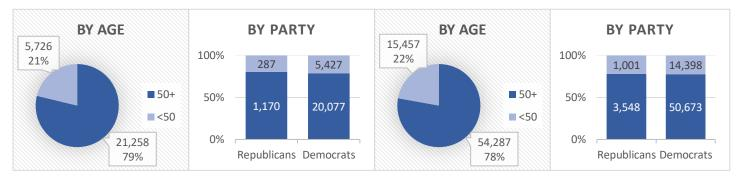


# New York City Region

### **03 Bronx County Summary**

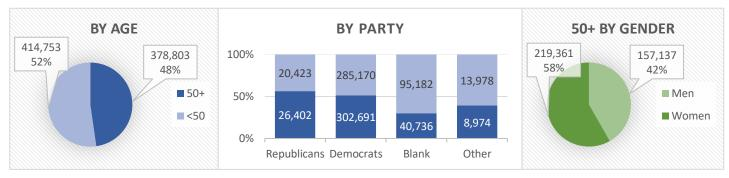
#### Voted in August 2022 Primary or Special

#### Voted in a 2022 Election (Primary or Special)

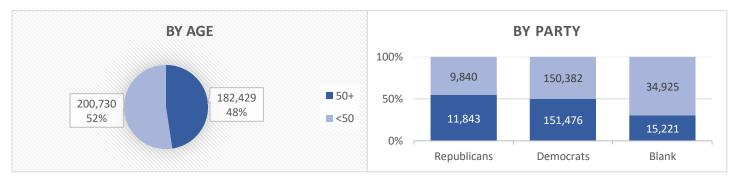


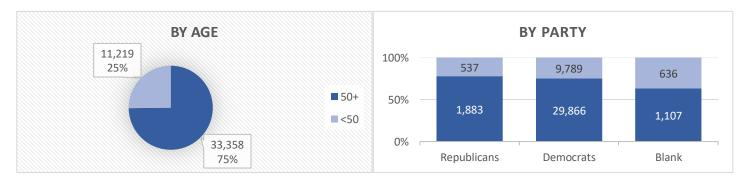
S

#### **County Registration**



## Voted in the 2020 General Election



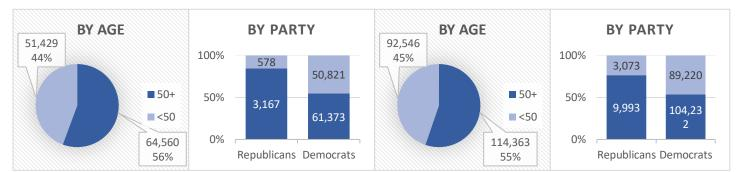


# New York City Region

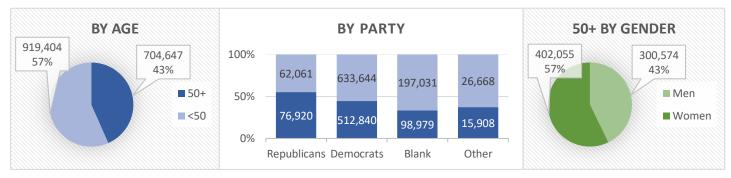
## 24 Kings County Summary

#### Voted in August 2022 Primary or Special

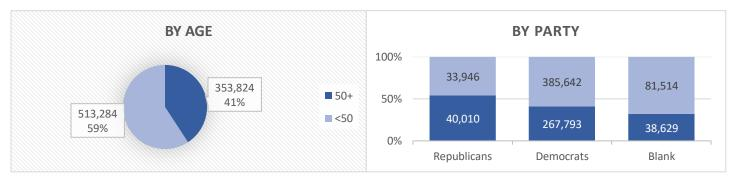
### Voted in a 2022 Election (Primary or Special)

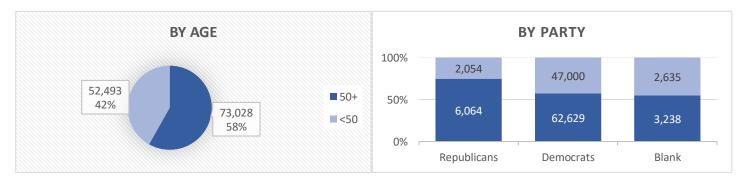


#### **County Registration**



## Voted in the 2020 General Election

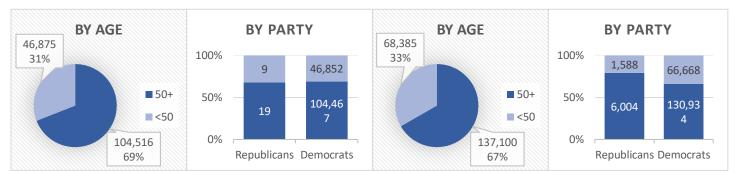




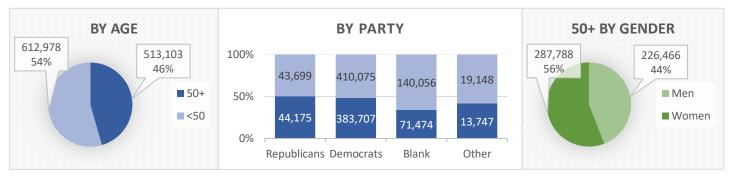
# 31 New York County Summary

#### Voted in August 2022 Primary or Special

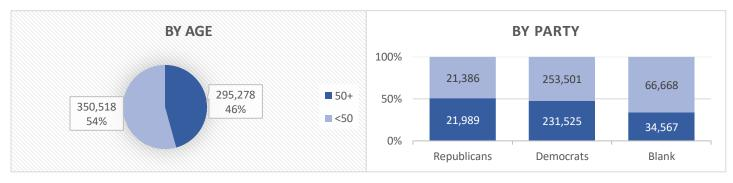
## Voted in a 2022 Election (Primary or Special)



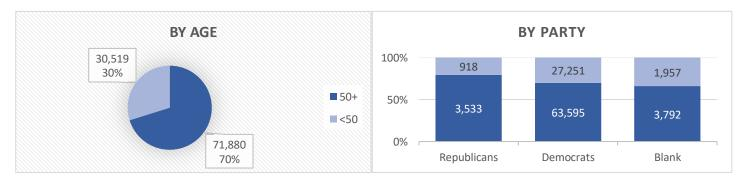
### **County Registration**



# Voted in the 2020 General Election



# Voted in <u>all</u> of the last 4 General Elections (2018, 2019, 2020, 2021)



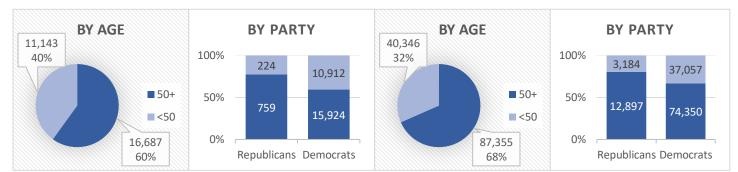
AARP New York Voter Participation Assessment, Page 70 | 75

# New York City Region

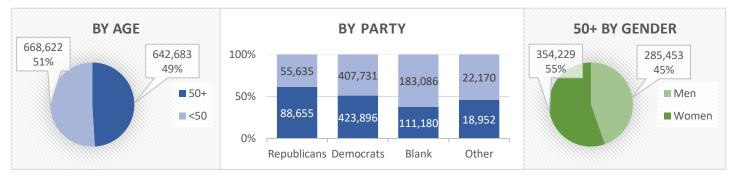
#### 41 Queens County Summary

#### Voted in August 2022 Primary or Special

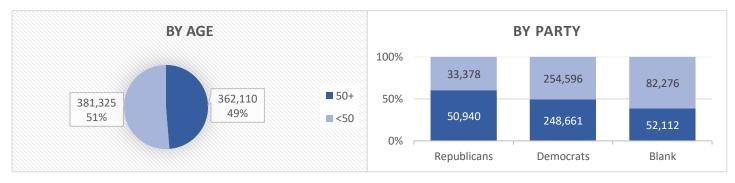
#### Voted in a 2022 Election (Primary or Special)

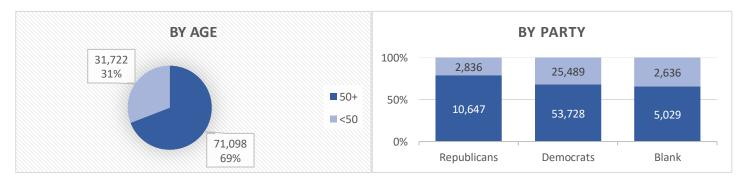


#### **County Registration**



## Voted in the 2020 General Election

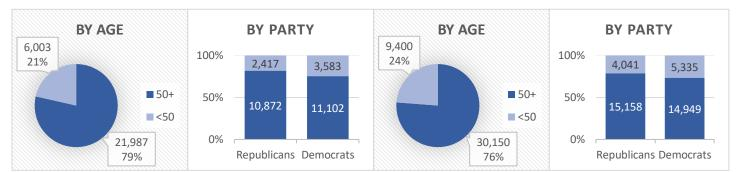




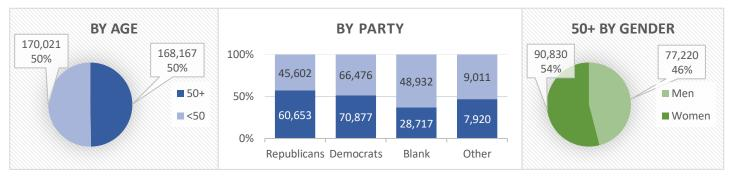
# 43 Richmond County Summary

#### Voted in August 2022 Primary or Special

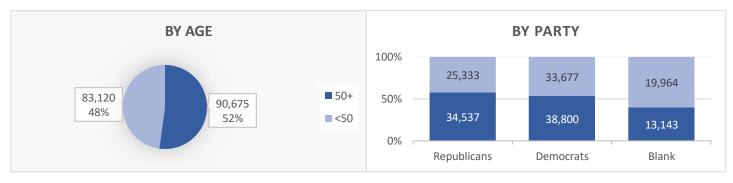
### Voted in a 2022 Election (Primary or Special)



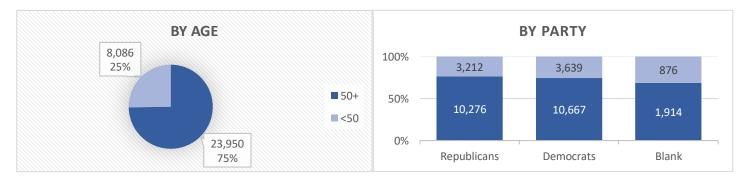
### **County Registration**



# Voted in the 2020 General Election



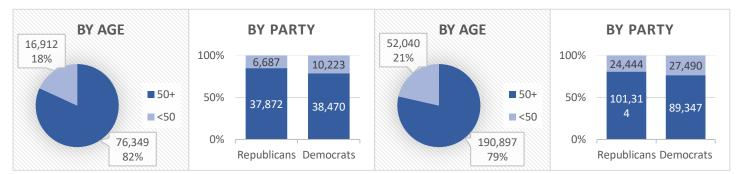
# Voted in <u>all</u> of the last 4 General Elections (2018, 2019, 2020, 2021)



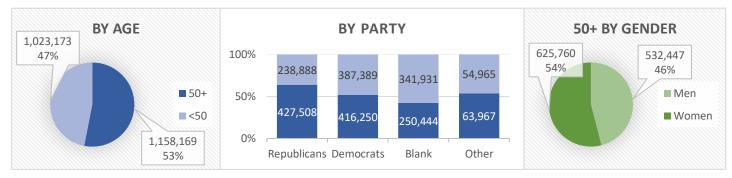
AARP New York Voter Participation Assessment, Page 72 | 75

| Long Island Region | Regional Summary |
|--------------------|------------------|
|                    |                  |

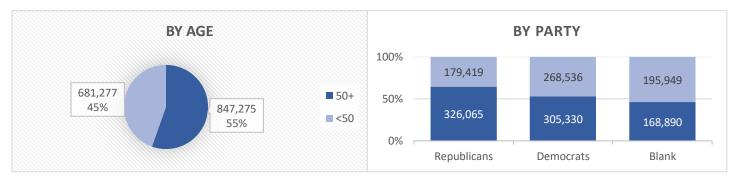
#### Voted in a 2022 Election (Primary or Special)



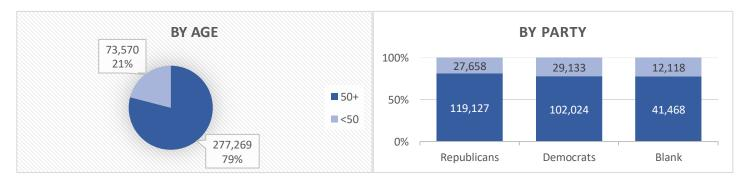
#### **Regional Registration**



## Voted in the 2020 General Election



# Voted in all of the last 4 General Elections (2018, 2019, 2020, 2021)



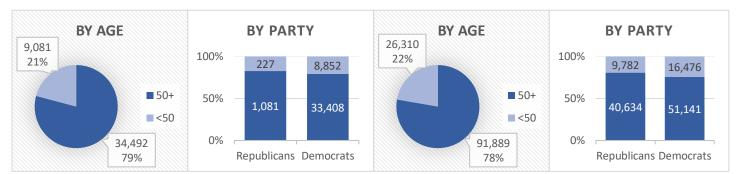
AARP New York Voter Participation Assessment, Page 73 | 75

# Long Island Region

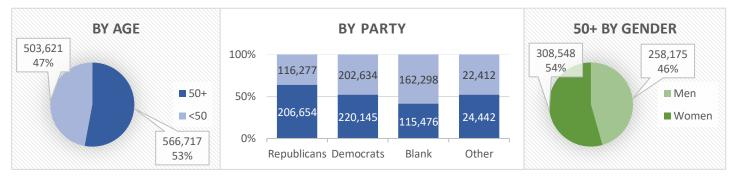
### 30 Nassau County Summary

#### Voted in August 2022 Primary or Special

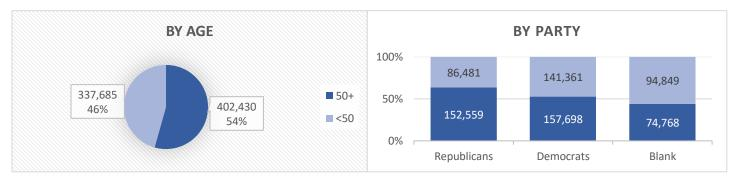
### Voted in a 2022 Election (Primary or Special)

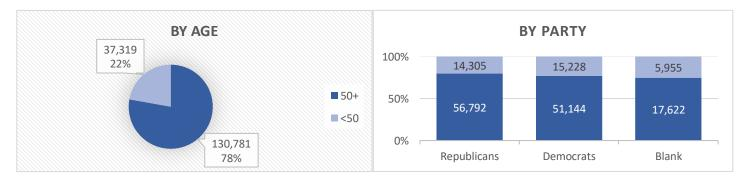


### **County Registration**



# Voted in the 2020 General Election



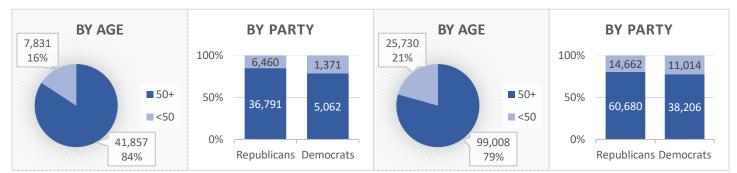


# Long Island Region

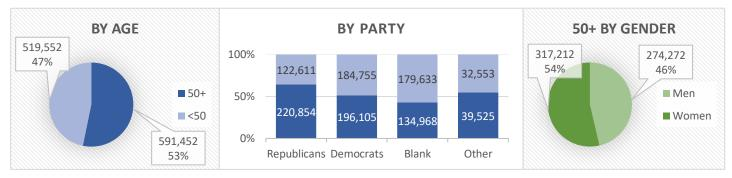
# 52 Suffolk County Summary

#### Voted in August 2022 Primary or Special

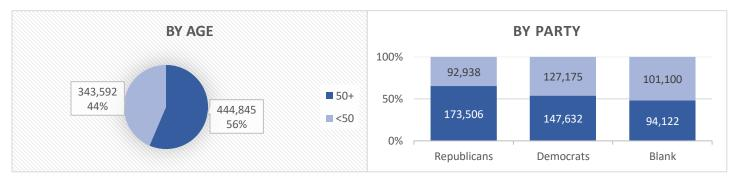
### Voted in a 2022 Election (Primary or Special)



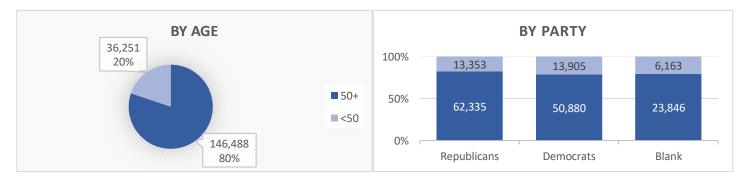
### **County Registration**



# Voted in the 2020 General Election



# Voted in all of the last 4 General Elections (2018, 2019, 2020, 2021)



AARP New York Voter Participation Assessment, Page 75 | 75